

| PROJECT NAME | LOCATION | | AIA# |
|--------------|----------|---------|-------|
| ITEM # | QTY | MODEL # | SIS # |

SPEC SERIES®

REACH-IN SOLID SWING DOOR FREEZERS WITH HYDROCARBON REFRIGERANT

STR1F-1S-HC STG1F-1S-HC models STA1F-1S-HC



| STR1F-1S-HC | | | |
|-------------|---|--|--|
| Exterior | Stainless steel door, front & sides. | | |
| Interior | Stainless steel side walls, back, floor, door liner, & ceiling. | | |
| Shelving | (1) Interior kit option included per full section, factory installed. | | |

| STA1F-1S-HC | | |
|-------------|--|--|
| Exterior | Stainless steel door, front & sides. | |
| Interior | Aluminum side walls & back. Stainless steel floor & ceiling. | |
| Shelving | (3) Heavy duty, chrome plated, wire shelves per section. | |

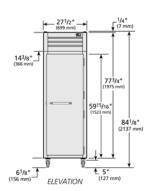
| STG1F-1S-HC | | | |
|-------------|---|--|--|
| Exterior | Stainless steel door & front, with matching aluminum sides. | | |
| Interior | Aluminum side walls & back. Stainless steel floor & ceiling. | | |
| Shelving | (3) Heavy duty, PVC coated, wire shelves per section. | | |


| SPECIFICATIONS | | | | | | |
|----------------|----------|---------------|--|--|--|--|
| Dimensions | in. | mm. | | | | |
| Width | 271/2 | 699 | | | | |
| Depth | 33¾ | 858 | | | | |
| Height | 77¾ | 1975 | | | | |
| Electrical | U.S. | International | | | | |
| Horsepower | 1/2 | N/A | | | | |
| Amps | 6.0 | N/A | | | | |
| Voltage | 115/60/1 | | | | | |
| | 115,00,1 | | | | | |
| NEMA | 5-15P | | | | | |

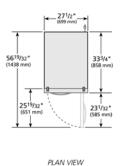


* Height does not include 6%" (156 mm) for castors or 6" (153 mm) for optional legs. Height does not include 1/4" (7mm) for system mechanical components. † Depth does not include 11/2 for door handle.

plan view







 $Specifications \ subject \ to \ change \ without \ notice.$ Chart dimensions are rounded up to the nearest \'\'s'' (millimeters rounded up to the next whole number).









APPROVALS

AVAILABLE AT



| PROJECT NAME | LOCATION | | AIA# |
|--------------|----------|---------|------|
| ITEM # | QTY | MODEL # | SIS# |

SPEC SERIES®

REACH-IN SOLID SWING DOOR FREEZERS WITH HYDROCARBON REFRIGERANT

models

STR1F-1S-HC

STA1F-1S-HC

STG1F-1S-HC



standard features

REFRIGERATION SYSTEM

- Factory engineered, self-contained, capillary tube system using environmentally friendly R290 hydrocarbon refrigerant that has zero (0) ozone depletion potential (ODP), & three (3) global warming potential (GWP).
- High capacity, factory balanced refrigeration system that maintains
 -10°F (-23.3°C) temperatures. Ideal for both frozen foods and ice cream.
- State of the art, electronically commutated evaporator and condenser fan motors. ECM motors operate at higher peak efficiencies and move a more consistent volume of air which produces less heat, reduces energy consumption and provides greater motor reliability.
- Top mounted refrigeration system with evaporator positioned out of food zone to maximize capacity.
- Automatic defrost system timeinitiated, temperature-terminated.
 Saves energy consumption and provides shortest possible defrost cycle.
- Automatic evaporator fan motor delay during defrost cycle.

CABINET CONSTRUCTION

- Insulation entire cabinet structure and solid door are foamed-in-place using Ecomate. A high density, polyurethane insulation that has zero ozone depletion potential (ODP) and zero global warming potential (GWP).
- 5" (127 mm) diameter plate castors locks provided on front set.

DOOR

- Lifetime guaranteed bolt style door lock standard.
- Lifetime guaranteed heavy duty all metal working door handle.
- Positive seal self-closing door with 120° stay open feature. Lifetime guaranteed external cam lift door hinges, four (4) per door section.
- Magnetic door gaskets of one piece construction, removable without tools for ease of cleaning.

LIGHTING

LED interior lighting, safety shielded.

MODEL FEATURES

- Exterior digital temperature display, available with either °F or °C.
- Evaporator epoxy coated to eliminate the potential of corrosion
- Curb mounting ready.
- NSF/ANSI Standard 7 compliant for open food product.

ELECTRICAL

 Unit completely pre-wired at factory and ready for final connection to a 115/60/1 phase, 15 amp dedicated outlet. Cord and plug set included.

OPTIONAL FEATURES/ ACCESSORIES

(upcharge & lead times may apply)

- 6" (153 mm) standard legs.
- 6" (153 mm) seismic/flanged legs.
- 6" (153 mm) stainless steel legs.
- Field reversible hinge.
- Additional shelves.
- Stainless back. (STR, STA, STG)
- · Security package.

SHELVING KIT OPTIONS

- STR series kits factory installed at no charge. STA & STG series kits field installed, upcharge applies, lead times may apply.
- Kit #1: Nine (9) sets of #1 type tray slides and pilasters (field installed), bottom support of one (1) 18"L x 26"D (458 mm x 661 mm) pan or two (2) 14"L x 18"D (356 mm x 458 mm) pans.
- Kit #2: One (1) set half-section #2 steel rod tray slides and pilasters (field installed), rim support of one (1) 18"L x 26"D (458 mm x 661 mm) pan.
- Kit #3: Six (6) sets of universal type tray slides and pilasters (field installed), bottom support of one (1) 18"L x 26"D (458 mm x 661 mm) pan, two (2) 14"L x 18"D (356 mm x 458 mm) pans or two (2) 12"L x 20"D (305 mm x 508 mm) pans.
- Kit #4: Three (3) chrome shelves 26 1/16 "L x 21 1/16" D (669 mm x 548 mm). Optional wall mounted shelf support pilasters (field installed) with four (4) shelf clips per shelf available; adjustable on 1/2" (13 mm) increments (must order at time of cabinet order).
- Additional kit option components available individually.



Model Elevation Right Plan 3D Back

ST()1F-1S-HC