

PROJECT	
ITEM NO:	

2 Compartment Budget Sinks

FEATURES & CONSTRUCTION:

- Top is fabricated with 1-1/2" rounded edge on working sides and 7-1/4" high backsplash
- All exposed welded areas smooth polished to brush finish sanitary #4.
- Welded stainless steel leg socket for removable
- All units shipped K.D. and easily assembled.

MATERIAL:

Top & Bowls: 18 Ga. stainless steel - 430

QUANTITY:_

Leg set: 15/8" type 201 stainless steel tubing,

Stainless steel leg socket, 1" adjustable

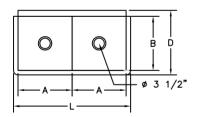
plastic bullet feet.

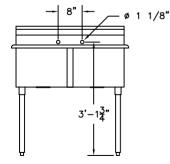
Optional: Stainless steel bullet feet available for

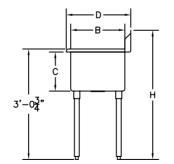
additional charge

MODEL#	UNIT SIZE			BOWL SIZE		
	L	D	Η	Α	В	С
SMSQ1214-2	27"	17.5"		12"	14"	
SMSQ1818-2	39"	21.5"	43"	18"	18"	13"
SMSQ1821-2	39"	24.5"		18"	21"	
SMSQ2421-2	51"	24.5"		24"	21"	
SMSQ2424-2	51"	27.5"		24"	24"	











45° Slanted Backsplash



Rolled Rim Edge Front And Two Sides



Plastic Bullet Feet 1" Adjustable

Specifications subject to change without notice.

All dimensions are typical (Tolerance 1/2").



SAPPHIRE MANUFACTURING

Tel:718-543-2111 Fax:718-543-2121

info@sapphiremanufacturing.com WWW.SAPPHIREMANUFACTURING.COM

Rev. 12/16