

Project		
Item No		
Quantity		

### **SD 6 PIE SERIES**

Gas Deck Pizza Ovens

#### Model(s) Available

- □ SD 660 Single oven with 36" x 60" cooking surface and 7" high door
- □ SD 660 Stacked Double oven with 36" x 60" cooking surface and 7" high door per section
- □ SD 1060 Single oven with 36" x 60" cooking surface and 10" high door
- □ SD 1060 Stacked Double oven with 36" x 60" cooking surface and 10" high door per section
- □ **SD 1060/SD 660** SD 660 stacked over SD 1060





### Construction

- A spring balanced door provides easy access to the baking chamber
- Exclusive Marsal burner for superior bake
- 2" thick cooking surface
- 0" clearance on both sides to a combustible wall using ultra high temperature fiberglass insulation
- 18 gauge stainless steel top, sides and doors
- Heavy duty legs

# Operation

■ Thermostatically controlled from 300°F to 650°F

### Standard Features

■ Warranty: 1 year labor, 18 months parts

# Options & Accessories

(AT ADDITIONAL CHARGE)

- ☐ Set of (4) casters (2 locking, 2 non-locking)
- ☐ Fiberbrick lined baking chamber
- Autostart timer

SHORT FORM SPECIFICATIONS: Provide Marsal SD 660 (single or double), SD 1060 (single or double) or SD 1060/SD 660 oven(s). Unit shall have a spring balanced door provides easy access to the baking chamber with a 2" thick cooking surface. The Marsal burner supplies a superior bake. 0" clearance on both sides to a combustible wall using ultra high temperature fiberglass insulation. Oven top, sides and doors are build of 18 gauge stainless steel. The Heavy duty adjustable legs are welded to the oven's base. Thermostatically controlled from 300°F to 650°F. Provide with eighteen month oven parts and one year labor warranty. Provide with options and accessories as indicated.

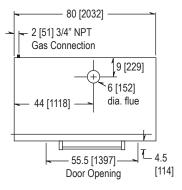


## SD 6 PIE SERIES - Gas Deck Pizza Ovens

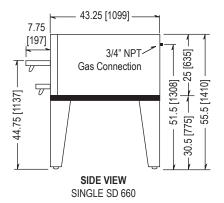


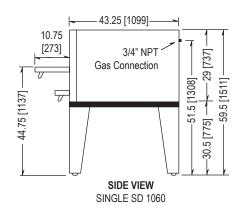


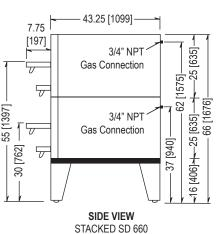
#### DIMENSIONS ARE IN INCHES [MM]

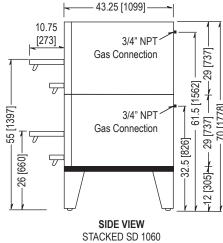


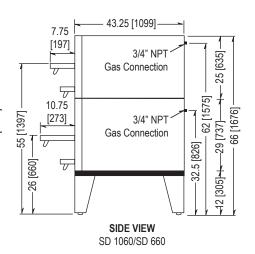
TOP VIEW - All Models











# **Specifications**

	SD 660	SD 660 Stacked	SD 1060	SD 1060 Stacked	SD 1060 / SD 660		
Height	55.5" [1410]	66" [1676]	59.5" [1511]	70" [1778]	66" [1676]		
Depth & Length	43.25" x 80"	43.25" x 80"	43.25" x 80"	43.25" x 80"	43.25" x 80"		
	[1099 x 2032]	[1099 x 2032]	[1099 x 2032]	[1099 x 2032]	[1099 x 2032]		
Cooking Surface	36" x 60"	(2) 36" x 60"	36" x 60"	(2) 36" x 60"	(2) 36" x 60"		
	[762 x 1524]	[762 x 1524]	[762 x 1524]	[762 x 1524]	[762 x 1524]		
Clearances	3" space must be left at the rear to allow adequate clearance for air openings						
BTUs	LP: 120,000	LP: (2) 120,000	LP: 120,000	LP: (2) 120,000	LP: (2) 120,000		
	NAT: 130,000	NAT: (2) 130,000	NAT: 130,000	NAT: (2) 130,000	NAT: (2) 130,000		
Shipping Weight	1,240 lbs	2,420 lbs	1,285 lbs	2,550 lbs	2,500 lbs		
	(562 kg)	(1098 kg)	(583 kg)	(1157 kg)	(1134 kg)		
Capacity	(6) 18" pies	(12) 18" pies	(6) 18" pies	(12) 18" pies	(12) 18" pies		

All designs and specifications presented in this document are subject to change without notice due to constant innovation.

www.marsalovens.com

42 Allen Martin Drive, Essex Junction, VT 05452 Phone: 802.658.6600 Fax: 802.864.0183