



R-4-SU
nown with optional

# STANDARD OVENS

- Both Space Saver and Chef Depth (XB) ovens are available.
- Linear burner provides even heating throughout the oven.
- Space Saver output is 27,000 BTU (8KW), Chef Depth is 35,000 BTU (10 KW).
- Unique burner baffle distributes heat flow to provide even temperatures throughout the oven cavity.
- Exclusive heat deflector reflects heat into the oven, not the floor.100% safety pilot.
- Space Saver interior is 20" w x 26" d x 14" h (508 w x 660 d x 356 h mm). Chef Depth interior is 26-1/2" w x 26" d x 14" h (673 w x 660 d x 356 h mm) and accommodates 18" x 26" (457 x 660 mm) sheet pans left-to-right and front-to-back.
- Porcelainized sides, rear, deck and door lining for easy cleaning. Heavy duty door hinge.
- Stamped inner door liner provides extra strength while optimizing heat retention.
- · One chrome oven rack is included.

### **CONVECTION OVENS**

- 30,000 BTU/hr. (9 KW) convection oven with 1/2 hp blower motor cooks products quickly and evenly with less shrinkage.
- Convection oven interior dimensions 26-1/2" w x 22-1/2" d x 14" h (673 x 572 x 356 mm).
- Three position switch for cooking or cool down. Fan shuts off automatically when door is open.
- Porcelainized sides, rear, deck and door lining for easy cleaning. Heavy duty door hinge.
- · Three chrome oven racks are included.
- Electronic ignition system with electronic timer countdown.

#### Model Numbers

IR-4-SU IR-6-SU IR-8-SU IR-10-SU IR-12-SU IR-4-SU-XB IR-6-SU-C IR-8-SU-C-XB IR-10-SU-C IR-12-SU-C IR-6-SU-XB IR-8-SU-XB IR-10-SU-CC IR-12-SU-CC IR-10-SU-XB IR-10-SU-C-XB IR-12-SU-C-XB

### **OPEN BURNERS**



ROUND STAINLESS STEEL "CHEFS" HANDLE

- PyroCentric™ 32,000 BTU (9 KW) anti-clogging burner with a 7,000 BTU/hr. (2 KW) low simmer feature. Two rings of flame for even heating.
- Cast iron PyroCentric burners are standard on all IR Series Ranges.
- Burners are anti-clogging and lift-off and separate for easy cleaning. No gaskets or screws.
- One standing pilot per burner for instant ignition.

## **GRATES**



NEW TWO PIECE TOP GRATE DESIGN

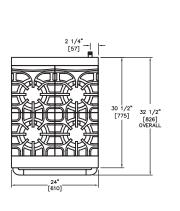
- Front grates measure 12" x 12" (305 x 279 mm).
   Back grates are 12" x 13" (305 x 330 mm).
- Back grates are sized for positioning large stock pots directly over burner and feature a hot air dam.
- Pots slide easily from section to section and onto landing ledge.
- Grates are cast iron for a long service life.
- All stainless steel upper burner box, top grate supports front and rear.

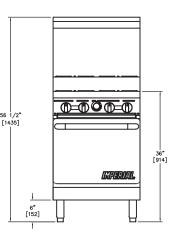
#### Notes:

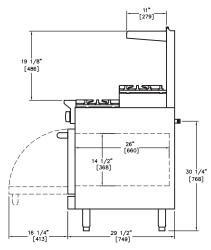
"CC" specifies: (2) 26-1/2" (673 mm) Convection Ovens
"C"specifies: (1) 26-1/2" (673 mm) Convection Oven
(1) 26-1/2" (673 mm) Standard Oven
"XB"specifies: (1) 26-1/2" (673 mm) Standard Oven
(1) Cabinet Base
"C-XB"specifies: (1) 26-1/2" (673 mm) Convection Oven
(1) Cabinet Base

"4-SU-XB""specifies: (1) Cabinet Base

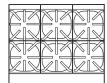
Measurements in ( ) are metric equivalents.

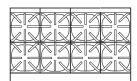


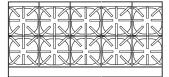


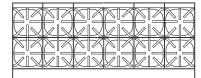












MODEL	GAS OUTPUT		OPEN	SHIP WEIGHT	
MODEL	BTU	KW	BURNERS	KG	LBS
IR-4-SU	155,000	45	4	210	465
IR-4-SU-XB	128,000	38	4	183	405
IR-6-SU	227,000	67	6	274	605
IR-6-SU-C	222,000	65	6	301	665
IR-6-SU-XB	192,000	56	6	246	545
IR-8-SU	310,000	91	8	322	710
IR-8-SU-XB	291,000	85	8	290	640
IR-8-SU-C-XB	286,000	84	8	303	670
IR-10-SU	390,000	114	10	444	980
IR-10-SU-C	385,000	113	10	468	1,035
IR-10-SU-CC	380,000	111	10	493	1,090
IR-10-SU-XB	355,000	104	10	425	940
IR-10-SU-C-XB	350,000	103	10	451	995
IR-12-SU	454,000	133	12	514	1,135
IR-12-SU IR-12-SU-C	454,000 449,000	133 132	12 12	514 540	1,135 1,190
				•	-
IR-12-SU-C	449,000	132	12	540	1,190

SERIES	DIMENSIONS	CRATED DIMENSIONS
IR-4 SERIES	24" W X 31-1/2" D X 56-1/2" H (610 X 800 X 1435 MM)	26-1/2" W X 39" D X 39" H (673 X 991 X 991 MM)
IR-6 SERIES	36" W X 31-1/2" D X 56-1/2" H (914 X 800 X 1435 MM)	38-1/2" W X 39" D X 39" H (978 X 991 X 991 MM)
IR-8 SERIES	48" W X 31-1/2" D X 56-1/2" H (1219 X 800 X 1435 MM)	50-1/2" W X 39" D X 39" H (1283 X 991 X 991 MM)
IR-10 SERIES	60" W X 31-1/2" D X 56-1/2" H (1524 X 800 X 1435 MM)	62-1/2" W X 39" D X 39" H (1588 X 991 X 991 MM)
IR-12 SERIES	72" W X 31-1/2" D X 56-1/2" H (1829 X 800 X 1435 MM)	74-1/2" W X 39" D X 39" H (1892 X 991 X 991 MM)



#### **EXTERIOR**

- Stainless steel front, sides, backguard, shelf, landing ledge and kick plate
- · Welded and polished stainless steel seams
- Large 3.5" (127 mm) stainless steel landing ledge
- · Control knobs are durable cast aluminum.
- Full width, removable crumb tray under open burners for easy cleaning
- 6" (152 mm) heavy duty legs with adjustable feet
- · One year parts and labor warranty

## **OPTIONS AND ACCESSORIES**

- Reinforcement channels for mounting cheese melter and salamander
- 6" and 11" (152 and 279 mm) stainless steel backguards
- 10" (254 mm) stainless steel wok ring
- Saute burner head, interchangeable
- · Wok burner head, interchangeable
- · Stainless steel wok ring
- Extra oven racks
- Thermostatic griddle control
- · Grooved griddle plate
- · Chrome griddle plate
- · Griddle safety valve
- · Gas shut off valve 3/4" (19 mm)
- · Quick disconnect and flexible gas hose
- 6" (152 mm) casters

## **CLEARANCE REQUIREMENTS**

For use only on non-combustible floors. Legs or casters are required for non-combustible floors; or 2" (51 mm) overhang is required when curb mounted. Provide 0" clearance from non-combustible surfaces and 8" (203 mm) from combustible surfaces.

MANIFOLD PRESSURE					
NATURAL GAS	PROPANE GAS	MANIFOLD SIZE			
5.0" W.C.	10.0" W.C.	3/4" (19 MM)			

CONVECTION OVEN ELECTRICAL REQUIREMENT				
VOLTAGE	PHASE	AMPS		
120	1	6		

