





ICEO406 ON B55

Features

- Only 30" (762 mm) wide.
- Produces up to 529 lbs (240 kg) of ice per day.
- Harvest Assist provides consistent ice production for the life of the ice maker while reducing energy consumption and increasing capacity.
- Pure Ice® exclusively by Ice-O-Matic. Built-in antimicrobial protection for the life of the ice maker inhibits bacteria growth on ice maker surfaces. Ice-O-Matic's optional water filtration system provides protection against unpleasant tastes, odors and scale formation.
- Durable, electroless nickel plating on all evaporator plates ensures reliability.
- Longest warranty in the industry. Purchase an Ice-O-Matic water filter with your cube ice maker, replace the filter every six months, and the evaporator warranty is extended to 7 years parts and labor (available in the U.S. and Canada only).
- Constructed from corrosion-resistant stainless steel and fingerprint-proof plastic.
- Free factory-installed optional Top Air Discharge available for maximum ice production in a small space.

Options & Accessories

WATER FILTERS								
Ice Machine	Man	Inline						
Model	System	Replacement	System					
ICE0400		IOMQ (1)						
ICEO405	IFQ1		IFI4C / IFI8C					
ICEO406								

Ice Maker Warranty

Every Ice-O-Matic ice maker is backed by a warranty that provides both parts and labor coverage.

- Three years Parts and Labor.
- Five years Parts coverage on the evaporator and compressor.
- Seven years **Parts** and **Labor** on the evaporator when you purchase an Ice-O-Matic water filter with your cube ice maker and replace the filter every six months (available in the U.S. and Canada only).

Ice Form



CUBE

FULL CUBE DI	MENSIONS
W x D x H (in.)	7/8 x 7/8 x 7/8
W x D x H (mm)	22 x 22 x 22
	MENSIONS
W x D x H (in.)	3/8 x 7/8 x 7/8
W x D x H (mm)	10 x 22 x 22

Bin Chart Kits for Combining Wider Bins with Smaller Models

	ICE STORAGE BINS											
	Model No. Capacity Width	B25 242 lbs (110 kg) 30 in (762 mm)	B40 344 lbs (156 kg) 30 in (762 mm)	B42 351 lbs (160 kg) 22 in (559 mm)	B55 510 lbs (232 kg) 30 in (762 mm)	B70-30 741 lbs (337 kg) 30 in (762 mm)	B90-30 1,023 lbs (465 kg) 30 in (762 mm)	B100 854 lbs (388 kg) 48 in (1219 mm)	B120 1,142 lbs (519 kg) 48 in (1219 mm)	B150 1,447 lbs (658 kg) 60 in (1524 mm)	B170 1,807 lbs (821 kg) 60 in (1524 mm)	
Kits	ICEO400	Kit Not Required		N/A				KBT 5				
_	ICE0405				Kit Not Required		Hold Down Securement Recommended					
	ICEO406											

^{*}See Ice-O-Matic Price List for Adapter Kits to combine ice makers with most available ice/beverage dispensers.



















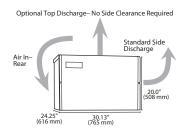
ICEO400/0405/0406 - CUBE ICE MAKER



Air Cooled

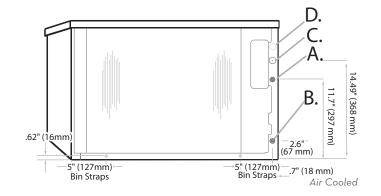
Please note: air-cooled units require 6" (152 mm) clearance for air intake and exhaust.

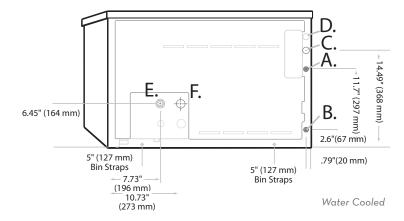
- A. Ice maker potable water in, 3/8" FPT.
- B. Ice maker water out, 3/4" FPT.
- C. Hole for electrical connections, 7/8".
- D. Electrical connection junction box.



Water Cooled

- A. Ice maker potable water in, 3/8" FPT.
- B. Ice maker water out, 3/4" FPT.
- C. Hole for electrical connections, 7/8".
- D. Electrical connection junction box.
- E. Condenser water in, 3/8" FPT.
- F. Condenser water out, 1/2" FPT.





Operating Requirements

	MINIMUM	MAXIMUM		
		60 Hz	50Hz	
Ambient Temp. Range Air	50°F (10°C)	100°F (38°C)	110°F (43°C)	
Water Temp.	40°F (4.4°C)	100 F (38 C)	110 F (43 C)	
Water Pressure	20 PSIG (1.4 BAR)	60 PSIG (4.1 BAR)		

Dimensions

ALL MODELS							
W x D x H (in.)	30.13 x 24.25 x 20.00						
W x D x H (mm)	765 x 616 x 508						

Specifications

			duction 24hrs	Water Usage gallons per 100 lbs of Ice 90°F air/70°F water		kWH Used				
Model Number	Cond. Unit	70°F air/ 50°F water Ibs (kg)	90°F air/ 70°F water Ibs (kg)	Potable	Condenser	per 100 lbs of ice @ 90°F air/ 70°F water	Voltage Characteristics	Min. Circuit Ampacity	Fuse Size	Approx. BTUs per hour
ICEO4OOA★	Air	505 (230)	368 (167)	20.0	-	6.1		17.1	20	7,835
ICEO400W	Water	496 (225)	407 (185)	28.8	148	4.6	115/60/1	12.9	15	7,563
ICEO400T★	Top Air	499 (227)	357 (162)	20.0	_	6.3		17.1	20	7,757
ICEO4O6A	Air	529 (240)	358 (162)	24.0	-	5.95	208-230/60/1	8.0	15	7,523
ICEO4O6W	Water	523 (238)	439 (200)	28.9	132	4.2	200-230/00/1	6.4	15	7,770
ICEO405A	Air	498 (226)	366 (166)	22.7	-	6.0	220-240/50/1	8.2	16	7,735
ICEO405W	Water	525 (239)	440 (200)	26.5	166	4.7	220-240/50/1	6.2	10	8,213

Notes:

Number of Wires: Approx. Shipping Weight lbs (kg):

3 (including ground)

ICEO400A 165 (75) • ICEO400W 165 (75) • ICEO400T 165 (75) • ICEO406A 165 (75) • ICEO406W 165 (75) • ICEO405A 165 (75) • ICEO405W 165 (75) • ICEO405W 165 (75)

★ ENERGY STAR qualified machine. Please see our website www.iceomatic.com for the latest list of ENERGY STAR qualified machines and available rebates