

UR27B-GLP01 06/07/21 Item # 13584

WxDxH 27" x 31.5" x 31.9" *with 2.25" casters







Overshelves











Dimensions / Capacity	One-Section UR27B-GLP01
Interior Storage Capacity (CF)	7.21 ft ³
Interior Storage Capacity (CF) (AHAM)	6.21 ft ³
Overall Width x Depth (including 1" bumper)	27" x 32.5"
Height (including 2.25" casters)	31.9"
Door Opening Width x Height	22.75" x 23"
Depth with Door Open at 90° (including 1" bumper)	55.5"
Adjustable Shelves	1
Shelf Dimensions (W x D)	22" x 16"
Crated Weight	183 lbs.
-	36" x 31.5" x 35.5"
Crated Length x Width x Height	
Crated Length x Width x Height Electrical / Refrigeration	
Crated Length x Width x Height Electrical / Refrigeration Voltage	One-Section UR27B-GLP01
Crated Length x Width x Height Electrical / Refrigeration Voltage HACR Breaker	One-Section UR27B-GLP0 1115/60/1
Crated Length x Width x Height Electrical / Refrigeration Voltage HACR Breaker Electrical Connection (NEMA)	One-Section UR27B-GLP0 1 115/60/1 15.0 Amps
Crated Length x Width x Height Electrical / Refrigeration Voltage HACR Breaker Electrical Connection (NEMA) Voltage Range	One-Section UR27B-GLP01 115/60/1 15.0 Amps 5-15P ••
Crated Length x Width x Height Electrical / Refrigeration Voltage HACR Breaker Electrical Connection (NEMA) Voltage Range Ambient Temp. Range	One-Section UR27B-GLP01 115/60/1 15.0 Amps 5-15P ↑ 104-126
Crated Length x Width x Height Electrical / Refrigeration /oltage HACR Breaker Electrical Connection (NEMA) /oltage Range Ambient Temp. Range Control Setpoint Range	One-Section UR27B-GLP01 115/60/1 15.0 Amps 5-15P (*) 104-126 45° to 100°F
Crated Length x Width x Height Electrical / Refrigeration Voltage HACR Breaker Electrical Connection (NEMA) Voltage Range Ambient Temp. Range Control Setpoint Range Amperage	One-Section UR27B-GLP01 115/60/1 15.0 Amps 5-15P → 104-126 45° to 100°F 32° to 52°F
Crated Length x Width x Height Electrical / Refrigeration Voltage HACR Breaker Electrical Connection (NEMA) Voltage Range Ambient Temp. Range Control Setpoint Range Amperage Energy Consumption (kWh/day) @ASHRAE Heat Rejection (BTU/Hr.) @NSF	One-Section UR27B-GLP01 115/60/1 15.0 Amps 5-15P → 104-126 45° to 100°F 32° to 52°F 3
Crated Length x Width x Height Electrical / Refrigeration Voltage HACR Breaker Electrical Connection (NEMA) Voltage Range Ambient Temp. Range Control Setpoint Range Amperage Energy Consumption (kWh/day) @ASHRAE Heat Rejection (BTU/Hr.) @NSF Approx. Nominal Compres. BTU/HR (HP) Refrigerant / Charge Amount (oz)	One-Section UR27B-GLP0 ⁻¹ 115/60/1 15.0 Amps 5-15P (1) 104-126 45° to 100°F 32° to 52°F 3 1.15

	ıon	

□ 4" casters	Foot pedals- Left hinge (HS-5378)
☐ 6" casters	☐ Foot pedals- Right hinge (HS-5379
Additional epoxy shelves	☐ Lower epoxy shelf (HS-5161)
☐ Stainless steel shelves	☐ Lower stainless steel shelf (HS-516

Warranty

3 Year - parts and Labor on entire machine. 5 Year - Parts on Compressor Valid in United States, Canada, Puerto Rico and U.S. Territories. Contact factory for warranty in other countries.

Item #:	-
Project:	-
Qty:	-
AIA#:	-

Features

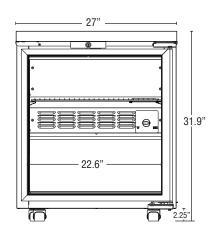
- Engineered to maintain NSF-7 temperatures in 100°F ambient.
- Energy efficient LED interior lights with on/off switch
- ► Meets ADA requirements 💰

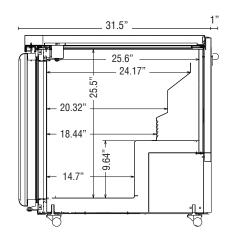


- Environmentally friendly R290 hydrocarbon refrigerant
- Stainless steel interior and exterior sides and top
- Cabinet and doors are insulated with 2" CFC free, foamed in place polyurethane
- Exclusive "stepped" door design to protect door gasket
- · Spring assisted self-closing doors with stay open feature
- One piece, full length chrome handle
- · Field reversible doors
- Front breathing air flow design
- Magnetic door gasket is easily removable for cleaning
- · Hot gas condensate removal
- E-coated evaporator coil
- · One epoxy coated shelf per section is standard
- Anodized aluminum shelf supports adjustable in 1/2" increments
- Standard with 2.25" casters (two with brakes)
- 10 ft. cord and plug

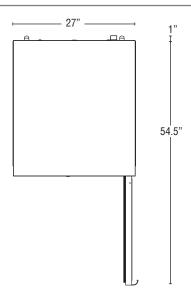
UR27B-GLP01 06/07/21 Item # 13584

FRONT VIEW SIDE VIEW





PLAN VIEW



Cabinet Construction

The exterior cabinet top, front, and sides, are constructed of high quality stainless steel. The exterior back and bottom are constructed of coated steel. The cabinet interior features stainless steel back, sides, floor and ceiling. One heavy duty epoxy coated shelf per section is standard. Mounted on anodized aluminum pilasters the shelf is adjustable in ½" increments. Cabinet walls and doors are insulated with 2" of environmentally friendly, CFC free, foamed in place polyurethane. 2.25" polyolefin, stem casters (two with brakes) are standard.

Door Construction

Glass doors are constructed of high grade silver anodized aluminum with a full length chrome handle. Door glass is energy efficient multi pane, argon filled with locks. The door hinges are all metal and include an adjustable torsion spring closure that will not wear out like traditional cam-lift hinges. Hinge plates are constructed of heavy duty stainless steel. Doors stay open at 90° and are self-closing at 75°. Snap-in magnetic door gaskets are durable and easily removed for cleaning. Door hinging is field reversible (with an optional door reversal hinge kit).

Refrigeration System

The high efficiency refrigeration system is self-contained with an E-coated evaporator for extended life. Condensate removal is accomplished with an energy efficient non-electric evaporation system. A capillary tube controls the flow of environmentally friendly R290 refrigerant through the evaporator. Refrigeration system utilizes an "off cycle" defrost to eliminate any ice on the evaporator coil. 115 volt units are equipped with a ten foot cord and plug (20.0 amps or less).