

UF27B-D2 07/21/21 Item # 13588

W x D x H 27" x 30" x 33.75"* *with 4" casters

















One-Section UF27B-D2 **Dimensions / Capacity** 7.21 ft³ **Interior Storage Capacity** (CF) Interior Storage Capacity (CF) (AHAM) 6.21 ft³ Overall Width x Depth (including 1" bumper) 27" x 31" Height (including 4" casters) 33.75" 52" Depth with Drawer Fully Open (including 1" bumper) **Crated Weight** 207 lbs. Crated Length x Width x Height 34" x 31.5" x 36.5" One-Section UF27B-D2 **Electrical / Refrigeration Voltage** 115/60/1 **HACR Breaker** 15.0 Amps **Electrical Connection (NEMA)** 5-15P 🕥 Vo Ar

	0 101 11
Voltage Range	104-126
Ambient Temp. Range	45° to 100°F
Control Setpoint Range	-10° to 10°F
Amperage	3
Energy Consumption (kWh/day) @ASHRAE	2.4
Heat Rejection (BTU/Hr.) @NSF	489
Approx. Nominal Compres. BTU/HR (HP)	1354(1/5HP)
Refrigerant / Charge Amount (oz)	R290 (1.9 oz)

Options

☐ Stainless steel back	
\square Drawer divider bars	

□ Overshelves

2.25" Casters
☐ 6" Casters
☐ Rail adapter bars

Warranty

*	3 Year - parts and Labor on
	entire machine.
	5 Year - Parts on Compressor
Va	lid in United States, Canada, Puerto
F	Rico and U.S. Territories. Contact
fac	tory for warranty in other countries.

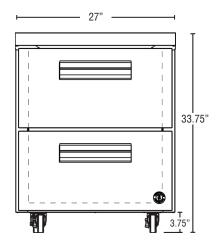
Item #:
Project:
Qty:
AIA#:

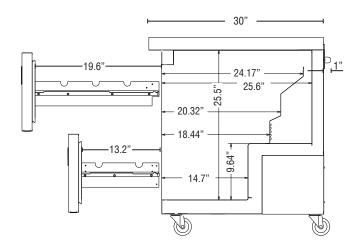
Features

- Engineered to maintain NSF-7 temperatures in 100°F ambient.
- Stainless steel exterior front, sides, and top with stainless steel interior sides, back, and floor
- Front breathing air flow design
- Environmentally friendly R290 hydrocarbon refrigerant
- Cabinet and drawers are insulated with 2" CFC free, foamed in place polyurethane
- Drawer slides are constructed of 16 gauge stainless steel with acetal rollers
- Drawer frames are formed of 16 gauge stainless steel and securely fastened in the cabinet
- Top drawers will accommodate (1) 12 x 20 full size pan and (2) ¼ size pans. Bottom drawer will accommodate (1) full size pan
- Top and bottom drawers allow for 6" deep pans
- · Extruded aluminum flush mount drawer handle
- Magnetic drawer gasket is easily removable for cleaning
- · Hot gas condensate removal
- E-coated evaporator coil
- Standard with 4" casters (two with brakes)
- 10 ft. cord and plug

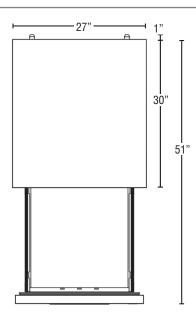
Hoshizaki reserves the right to change specifications without notice.

FRONT VIEW SIDE VIEW





PLAN VIEW



Cabinet Construction

The exterior cabinet top, front, and sides, are constructed of high quality stainless steel. The exterior back and bottom are constructed of coated steel. The cabinet interior features stainless steel back, sides, and floor with a stainless steel top. One heavy duty epoxy coated shelf per section is standard. Mounted on anodized aluminum pilasters the shelves are adjustable in ½" increments. Cabinet walls are insulated with 2" CFC free, foamed in place polyurethane. 4" polyolefin, stem casters (two with brakes) are standard.

Drawer Construction

Drawer fronts are constructed of high grade stainless steel inside and out. Drawers are insulated with 2" free foamed in place polyurethane. The bottom drawers will accommodate 6" deep pans. Full size pans in the top drawer can be oriented longways from front to back or left to right. The top drawer will accommodate 4" deep pans with either orientation. The top drawer will also accommodate 6" deep full-size pans when oriented longways from left to right and provide capacity for (2) ¼ size pans 4" deep in the rear of the drawer. HS-5433 divider bar is recommended for this configuration. Drawer frames are formed of 16 gauge stainless steel and securely fastened in the cabinet. The drawer slides are 16 gauge stainless steel with acetal rollers to prevent metal to metal contact between the drawer slides and reduce wear. The drawer slides have a dynamic load capacity of 175 lbs. and have been life tested (fully loaded) three hundred thousand openings and closings without showing significant wear. The flush mount handles are constructed of extruded aluminum. Snap-in magnetic drawer gaskets are durable and easily removed for cleaning.

Refrigeration System

The high efficiency refrigeration system is self-contained with an E-coated evaporator for extended life. Condensate removal is accomplished with an energy efficient non-electric evaporation system. A capillary tube controls the flow of environmentally friendly R290 refrigerant through the evaporator. Unit uses a heated, time initiated defrost to eliminate any ice on the evaporator coil. 115 volt units are equipped with a ten foot cord and plug (20.0 amps or less).