

GLASS DOOR MERCHANDISER REFRIGERATOR MULTIPLE SWING DOORS

Project Name:	
Project Location:	
Model #:	Quantity:
Available Warehouse:	

EM Series Model: EMSGR48

POWERED BY **Natural Refrigerant**

Fully Replaceable, All-In-One **Refrigeration System**





Operating temperature range is 33°F ~ 54°F





















Please visit our website for updated Energy Efficiency information

Ref/	Doors	Capac	ity	Shelves	Refrigerant	HP	Power V-Hz-Ph	Power	Power	Power	ower Amps	Δmns Crated	Exterior Dimensions		
Frz/Dual	50015	Cu. Ft.	20 oz. Bottles	Oncives	Homigorant			Ampo	Weight	L	D	H*			
REF	2	50	448	8	R-290	1/2	115-60-1	5.5	522 lbs (237kg)	53.125" (1349mm)	32" (813mm)	80.125" (2035mm)			

Refrigeration System

- · Bottom mounted, self-contained and fully detachable Blizzard R290 condensing unit uses environmentally friendly, EPA-compliant R290 refrigerant with zero (0) Ozone Depletion Potential (ODP) and three (3) Global Warming Potential (GWP). Blizzard R290 is easily replaceable and requires no on-site brazing.
- Electronically commutated (ECM) fan motors achieve rapid cooling with less energy consumption.
- Full-length air duct system ensures optimal distribution of cold air.
- · Time-initiated and temperature-terminated auto defrost cycle for seamless operation.
- · Large capacity, corrosion-resistant condenser and evaporator coils.
- Self-maintaining, energy-efficient condensate drain pan requires no external drains or electric heaters.
 High performance, auto-reverse condenser fan motor supports compressor ventilation and condenser coil cleaning. Refer to owner's manual for full maintenance instructions.
 Pre-wired and ready to plug, 115V/60Hz/1Ph, NEMA 5-15P.

Cabinet Construction

- · Heavy duty white coated steel interior / exterior.
- · Open spaced interior with no walls between compartments.
- Stainless steel floor interior has rounded corners and detachable drain plug for ease of cleaning.
- · 2.5" thick high density polyurethane insulation.
- Four height adjustable screw legs.

Lighting

· Shielded LED bar lighting with on/off switch provides bright, high color illumination at lower heat output.

- · Low emissivity double glass panes reflect UV rays for efficient cooling.
- Black PVC door frames.
- · Self-closing with adjustable torsion system for a positive seal.
- Snap-in magnetic door gasket make cleaning and replacement an easy process.
- High strength, die-cast door handles.

Shelving

- · Four epoxy coated, steel wire shelves with airflow guard per section.
- Height adjustable stainless steel clips.

Temperature Control

- · Multi-function digital controller with easy to read LED display.
- · Factory preset temperature, 35°F. Temperature setting range from 33°F to 54°F.
- · Audible overheat protection alarm for compressor and condenser coil.

Options

- · Additional shelving.
- · 3" swivel casters with locks.
- \cdot 3.5" 6" height-adjustable and interchangeable legs.

(†)Based on evaporating temperature of 23°F (-5°C) & condensing temperature of 131°F (55°C). (►) Product capacity is calculated based on standard industry figures. (*) Reference plan view for clarification on caster/unit height. If dimensions and capacity are critical, please contact Everest Refrigeration. Blizzard R290 replacement is at the sole discretion of Everest Refrigeration. Specifications subject to change without notice.



GLASS DOOR MERCHANDISER REFRIGERATORMULTIPLE SWING DOORS

EM Series Model: EMSGR48

DIMENSIONAL DATA

	L	53.125" (1349mm)
External Dimensions	D	32" (813mm)
	H*	80.125" (2035mm)
Crated Weight		522 lbs. (237kg)
Doors/Drawers/Lids		2
Max Weight Support (LBS)		-

STORAGE DATA

Net Capacity Cu. Ft. ►	50
Shelves	8
Barrels	-
20 oz. Bottles	448
12 oz. Bottles	-
12 oz. Cans	-
8" Mugs	-
# of Pans (Top)	-
# of Pans (Drawer)	-
Dividers	-
Trays	-

ELECTRICAL DATA

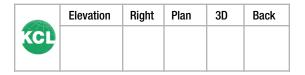
Voltage	115-60-1
Full Load Amperage	5.5A
Feed Wires with Ground	3
Cord Length	9ft
NEMA Plug Type	(i) NEMA 5-15P

REFRIGERATION DATA

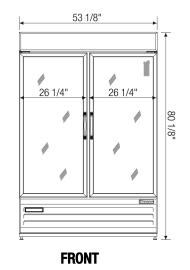
Compressor Mounting	Bottom
Refrigerant	R-290
Compressor HP	1/2
BTU/HR †	N/A

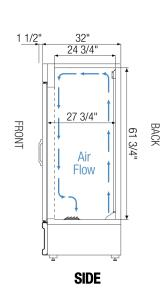
KEY

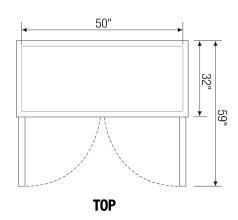
D Door R Refrigerator L Lid REF Refrigerator H Half Door F Freezer FD Full Door FRZ Freezer SD Solid Door DUAL REF/FRZ Combo GD Glass Door DR Drawer



PLAN VIEW







ACCESSORIES & OPTIONS

Part Number	Description
Additional Shelving	Contact Everest Refrigeration for more information.
AJL03-00	Interchangeable Leg for Caster
CASA3-01	3" Overall Height Caster Assembly - (2) Front (2) Rear