

CHROMATOGRAPHY REFRIGERATOR **SWING DOORS**

Project Name:	
Project Location:	
Model #:	Quantity:
Available Warehouse:	

EM Series

Model: EMSGR33C





Operating temperature range is 33°F ~ 54°F





















Please visit our website for updated Energy Efficiency information

Ref/	Doors	Capacity	Shelves	Refrigerant	HP	Power	Amps	Amne	ower Amns	Amns Crated	Exterior Dimensions		
Frz/Dual	20013	Cu. Ft.	Oncives	Homgorant	"	V-Hz-Ph		Weight	L	D	H*		
REF	2	36	8	R-290	1/3	115-60-1	2.5	435 lbs (197kg)	39.375" (1000mm)	32" (813mm)	80.125" (2035mm)		

Refrigeration System

- · Bottom mounted, self-contained and fully detachable Blizzard R290 condensing unit uses environmentally friendly, EPA-compliant R290 refrigerant with zero (0) Ozone Depletion Potential (ODP) and three (3) Global Warming Potential (GWP). Blizzard R290 is easily replaceable and requires no on-site brazing.
- Electronically commutated (ECM) fan motors achieve rapid cooling with less energy consumption.
- Full-length air duct system ensures optimal distribution of cold air.
- · Time-initiated and temperature-terminated auto defrost cycle for seamless operation.
- · Large capacity, corrosion-resistant condenser and evaporator coils.
- Self-maintaining, energy-efficient condensate drain pan requires no external drains or electric heaters.
 High performance, auto-reverse condenser fan motor supports compressor ventilation and condenser coil cleaning. Refer to owner's manual for full maintenance instructions.
 Pre-wired and ready to plug, 115V/60Hz/1Ph, NEMA 5-15P.

Cabinet Construction

- · Heavy duty white coated steel interior / exterior.
- Open spaced interior with no walls between compartments.
 Stainless steel floor interior has rounded corners and detachable drain plug for ease of cleaning.
- · 2.5" thick high density polyurethane insulation.
- Four height adjustable screw legs.

Liahtina

· Shielded LED bar lighting with on/off switch provides bright, high color illumination at lower heat output.

Doors

- · Low emissivity double glass panes reflect UV rays for efficient cooling.
- · Black PVC door frames.
- · Self-closing with adjustable torsion system for a positive seal.
- · Snap-in magnetic door gasket make cleaning and replacement an easy process.
- High strength, die-cast door handles.

Shelving

- · Four epoxy coated, steel wire shelves with airflow guard per section.
- Height adjustable stainless steel clips.

Chromatography Features

- · Two access ports (one on each side wall) for running lines or cords. Includes heavy duty covers with lockable
- · Duplex GFCI electrical outlet inside cabinet interior provides power for stirring devices and other equipment. Includes water proof cover.

Temperature Control

- · Multi-function digital controller with easy to read LED display.
- · Factory preset temperature, 35°F. Temperature setting range from 33°F to 54°F.
- Audible overheat protection alarm for compressor and condenser coil.

Options

- · Additional shelving.
- · 5" or 3" swivel casters with locks on front set. · 3.5" 6" height-adjustable and interchangeable legs.



CHROMATOGRAPHY REFRIGERATOR SWING DOORS

EM Series Model: EMSGR33C

DIMENSIONAL DATA

	L	39.375" (1000mm)		
External Dimensions	D	32" (813mm)		
	H*	80.125" (2035mm)		
Crated Weight		435 lbs. (197kg)		
Doors/Drawers/Lids	2			
Max Weight Support (LBS)		-		

STORAGE DATA

Net Capacity Cu. Ft. ►	36
Shelves	8
Barrels	-
20 oz. Bottles	-
12 oz. Bottles	-
12 oz. Cans	-
8" Mugs	-
# of Pans (Top)	-
# of Pans (Drawer)	-
Dividers	-
Trays	-

ELECTRICAL DATA

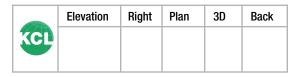
Voltage	115-60-1
Full Load Amperage	2.5A
Feed Wires with Ground	3
Cord Length	9ft
NEMA Plug Type	(1) NEMA 5-15P

REFRIGERATION DATA

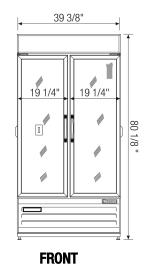
Compressor Mounting	Bottom
Refrigerant	R-290
Compressor HP	1/3
BTU/HR †	2311

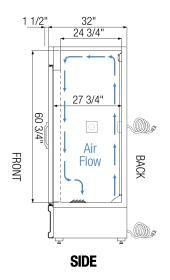
KEY

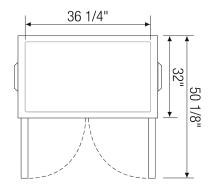
D	Door	R	Refrigerator
L	Lid	REF	Refrigerator
H	Half Door	F	Freezer
FD	Full Door	FRZ	Freezer
SD	Solid Door	DUAL	REF/FRZ Combo
GD	Glass Door	DR	Drawer
GD	Glass Door	DR	



PLAN VIEW







TOP

ACCESSORIES & OPTIONS

Part Number	Description
Additional Shelving	Contact Everest Refrigeration for more information.
AJL03-00	Interchangeable Leg for Caster
CASA3-01	3" Overall Height Caster Assembly - (2) Front (2) Rear
CASA5-01	5" Overall Height Caster Assembly - (2) Front (2) Rear