

CHROMATOGRAPHY REFRIGERATOR SLIDING DOORS

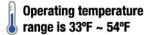
Project Name:	
Project Location:	
Model #:	Quantity:
Available Warehouse:	

EM Series

Model: EMGR33C



























Please visit our website for updated Energy Efficiency information

Ref/	Doors	Capacity	Shelves Refrigerant HP Po	Power	Amps	Crated	Exterior Dimensions				
Frz/Dual	50013	Cu. Ft.	V-Hz-Ph	лиро	Weight	L	D	H*			
REF	2	33	8	R-290	1/3	115-60-1	2.5	418 lbs (190kg)	39.375" (1000mm)	30.75" (781mm)	80.125" (2035mm)

Refrigeration System

- · Bottom mounted, self-contained and fully detachable Blizzard R290 condensing unit uses environmentally friendly, EPA-compliant R290 refrigerant with zero (0) Ozone Depletion Potential (ODP) and three (3) Global Warming Potential (GWP). Blizzard R290 is easily replaceable and requires no on-site brazing.
- Electronically commutated (ECM) fan motors achieve rapid cooling with less energy consumption.
- Full-length air duct system ensures optimal distribution of cold air.
- · Time-initiated and temperature-terminated auto defrost cycle for seamless operation.
- · Large capacity, corrosion-resistant condenser and evaporator coils.
- Self-maintaining, energy-efficient condensate drain pan requires no external drains or electric heaters.
 High performance, auto-reverse condenser fan motor supports compressor ventilation and condenser coil cleaning. Refer to owner's manual for full maintenance instructions.
 Pre-wired and ready to plug, 115V/60Hz/1Ph, NEMA 5-15P.

Cabinet Construction

- · Heavy duty white coated steel interior / exterior.
- Open spaced interior with no walls between compartments.
 Stainless steel floor interior has rounded corners and detachable drain plug for ease of cleaning.
- · 2.5" thick high density polyurethane insulation.
- Four height adjustable screw legs.

Liahtina

· Shielded LED bar lighting with on/off switch provides bright, high color illumination at lower heat output.

Doors

- · Low emissivity double glass panes reflect UV rays for efficient cooling.
- · Black PVC door frames.
- · Self-closing with heavy duty door bumpers for impact absorption.
- Removable doors and stainless steel door tracks make cleaning an easy process.

Shelving

- · Four epoxy coated, steel wire shelves with airflow guard per section.
- Height adjustable stainless steel clips.

Chromatography Features

- · Two access ports (one on each side wall) for running lines or cords. Includes heavy duty covers with lockable
- · Duplex GFCI electrical outlet inside cabinet interior provides power for stirring devices and other equipment. Includes water proof cover.

Temperature Control

- Multi-function digital controller with easy to read LED display.
 Factory preset temperature, 35°F. Temperature setting range from 33°F to 54°F.
- · Audible overheat protection alarm for compressor and condenser coil.

Options

- · Additional shelving.
- 5" or 3" swivel casters with locks on front set.
 3.5" 6" height-adjustable and interchangeable legs.



CHROMATOGRAPHY REFRIGERATORSLIDING DOORS

EM Series Model: EMGR33C

DIMENSIONAL DATA

	L	39.375" (1000mm)
External Dimensions	D	30.75" (781mm)
	H*	80.125" (2035mm)
Crated Weight		418 lbs. (190kg)
Doors/Drawers/Lids		2
Max Weight Support (LBS)		-

STORAGE DATA

Net Capacity Cu. Ft. ►	33
Shelves	8
Barrels	-
20 oz. Bottles	-
12 oz. Bottles	-
12 oz. Cans	-
8" Mugs	-
# of Pans (Top)	-
# of Pans (Drawer)	-
Dividers	-
Trays	-

ELECTRICAL DATA

Voltage	115-60-1
Full Load Amperage	2.5A
Feed Wires with Ground	3
Cord Length	9ft
NEMA Plug Type	NEMA 5-15P

REFRIGERATION DATA

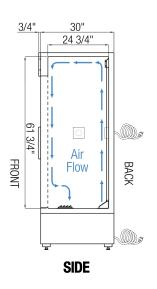
Compressor Mounting	Bottom
Refrigerant	R-290
Compressor HP	1/3
BTU/HR [†]	2311

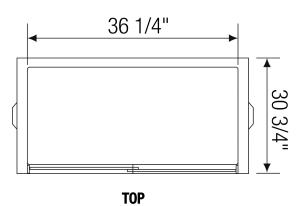
KEY



PLAN VIEW







ACCESSORIES & OPTIONS

Part Number	Description	
Additional Shelving	Contact Everest Refrigeration for more information.	
AJL03-00	Interchangeable Leg for Caster	
CASA3-01	3" Overall Height Caster Assembly - (2) Front (2) Rear	
CASA5-01	5" Overall Height Caster Assembly - (2) Front (2) Rear	