

### GLASS DOOR MERCHANDISER FREEZER SWING DOORS

**Refrigeration System** 

maintenance instructions

Cabinet Construction

Pre-wired power cord without plug, 230V/60Hz/1Ph.

Open spaced interior with no walls between compartments.

· Four 5" swivel casters with locks on front set and two front leg stabilizers.

Low emissivity double glass panes reflect UV rays for efficient cooling.

· Four epoxy coated, steel wire shelves with airflow quard per section.

Snap-in magnetic door gasket make cleaning and replacement an easy process.

Multi-function digital controller with easy to read LED display.
 Factory preset temperature, -4°F. Temperature setting range from -10°F to 54°F.

· Heavy duty white coated steel interior / exterior.

2.5" thick high density polyurethane insulation.

Frame heaters prevent exterior moisture build up.
 Defroster strips keep glass planes clear and fog-free.
 Self-closing with adjustable torsion system for a positive seal.

· Pre-installed door locks keep your items safe from theft.

3.5" - 6" height-adjustable and interchangeable legs.

· Matte finish aluminum door frames.

High strength, die-cast door handles.

· Height adjustable stainless steel clips.

**Temperature Control** 

coil air filters.

Lighting

Doors

Shelving

• Additional shelving. • 3" swivel casters with locks. Project Name:

Model #:\_

· Bottom mounted, self-contained and retractable condensing unit uses environmentally friendly R404A\* refrigerant with zero (0) Ozone Depletion Potential (ODP) and EPA compliant R290 refrigerant with zero (0)

PSC evaporator fan motors for R404A models. Electronically commutated (ECM) fan motors for R290 models.
 Airflow guard ensures optimal circulation of cold air. R290 models include full-length air duct system.
 Time-initiated and temperature-terminated hot gas defrost cycle saves on energy.

Self-maintaining, energy-efficient condenser and evaporator coils.
Self-maintaining, energy-efficient condensate drain pan requires no external drains or electric heaters.
High performance condenser fan motors ensure efficient compressor ventilation. R290 models use autoreverse condenser fan motors which also support condenser coil cleaning. Refer to owner's manual for full

· Removable and washable condenser coil air filter for R404A models. R290 models do not require condenser

Pressure relief devices allow smooth access to cabinet interior when reopening doors.

Stainless steel floor interior has rounded corners and detachable drain plug for ease of cleaning.

· Shielded LED bar lighting with on/off switch provides bright, high color illumination at lower heat output.

Project Location:

\_\_\_\_\_ Quantity:\_\_\_\_

Available Warehouse:\_

### EM Series Model: EMGF48





#### 

Please visit our website for updated Energy Efficiency information

Ref/	Doors	Capacity	Shelves	Refrigerant	НР	Power V-Hz-Ph	Power	Power	Amps	Crated	Exterior Dimensions		
Frz/Dual	00013	Cu. Ft.	Glicives	nonigorani			Anipa	Weight	L	D	H*		
FRZ	2	48	8	R-404A/R-290	1 x 2	230-60-1	8.24	771 lbs (350kg)	54.75" (1391mm)	31.625" (803mm)	80.125" (2035mm)		

(†) Based on evaporating temperature of 23°F (-5°C) & condensing temperature of 131°F (55°C). (►) Product capacity is calculated based on standard industry figures. (★) Reference plan view for clarification on caster/unit height. If dimensions and capacity are critical, please contact Everest Refrigeration. Blizzard R290 replacement is at the sole discretion of Everest Refrigeration. Specifications subject to change without notice.



# **GLASS DOOR MERCHANDISER FREEZER**

**SWING DOORS** 

## **EM Series**

### Model: EMGF48

#### DIMENSIONAL DATA

	L	54.75" (1391mm)		
External Dimensions	D	31.625" (803mm)		
	H*	80.125" (2035mm)		
Crated Weight		771 lbs. (350kg)		
Doors/Drawers/Lids		2		
Max Weight Support (	LBS)	-		
STORAGE DATA				
Net Capacity Cu. Ft. 🏲		48		
Shelves		8		
Barrels		-		
20 oz. Bottles		-		
12 oz. Bottles		-		
12 oz. Cans		-		
8" Mugs		-		
# of Pans (Top)		-		
# of Pans (Drawer)		-		
Dividers		-		
Trays		-		
	•			

#### **ELECTRICAL DATA**

Voltage	230-60-1
Full Load Amperage	8.24A
Feed Wires with Ground	3
Cord Length	9ft
NEMA Plug Type	N/A

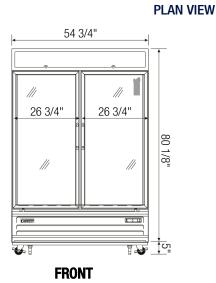
#### **REFRIGERATION DATA**

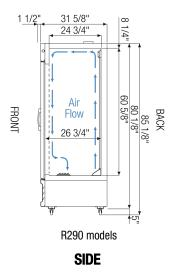
Compressor Mounting	Bottom
Refrigerant	R-404A/R-290
Compressor HP	1 x 2
BTU/HR <sup>†</sup>	4036 x 2

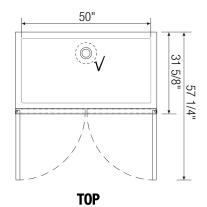
#### KEY

D Door	R	Refrigerator
L Lid	REF	Refrigerator
H Half Door	F	Freezer
FD Full Door	FRZ	Freezer
SD Solid Door	DUAL	REF/FRZ Combo
GD Glass Door	DR	Drawer

	Elevation	Right	Plan	3D	Back
KCL					







#### **ACCESSORIES & OPTIONS**

Part Number	Description
Additional Shelving	Contact Everest Refrigeration for more information.
AJL03-00	Interchangeable Leg for Caster
CASA3-01	3" Overall Height Caster Assembly - (2) Front (2) Rear

(†)Based on evaporating temperature of 23°F (-5°C) & condensing temperature of 131°F (55°C). (►) Product capacity is calculated based on standard industry figures. (★) Reference plan view for clarification on caster/unit height. If dimensions and capacity are critical, please contact Everest Refrigeration. Blizzard R290 replacement is at the sole discretion of Everest Refrigeration. Specifications subject to change without notice.

VER. 9/16/2019