

BOTTOM MOUNT REACH-IN REFRIGERATOR BOTTOM MOUNT CONDENSING UNIT

Refrigeration System

Cabinet Construction

Lighting

low heat output. Doors

· Field reversible. Shelving

Options · Additional shelving. 3" swivel casters with locks.

Left hinged door.

· Galvanized steel top, bottom and rear.

· 2.5" thick high density polyurethane insulation.

· Heavy duty stainless steel interior / exterior. · 2.5" thick high density polyurethane insulation. Frame heaters prevent exterior moisture build up.

High strength, recessed door handles.

· Height adjustable stainless steel clips.

Temperature Control

Self-closing with adjustable torsion system for a positive seal.

· Multi-function digital controller with easy to read LED display.

3.5" - 6" height-adjustable and interchangeable legs.

· Mounting rack assembly for standard full-size sheet pans.

Pre-installed door locks keep your items safe from theft.

· Three epoxy coated, steel wire shelves per section.

Deeper cabinet interior for more storage options.

Project Name:

· Bottom mounted, self-contained and fully detachable Blizzard R290 condensing unit uses environmentally friendly, EPA-compliant R290 refrigerant with zero (0) Ozone Depletion Potential (ODP) and three (3) Global

Large capacity, corrosion-resistant condenser and evaporator coils.
Self-maintaining, energy-efficient condensate drain pan requires no external drains or electric heaters.
High performance, auto-reverse condenser fan motor supports compressor ventilation and condenser coil cleaning. Refer to owner's manual for full maintenance instructions.
Pressure relief devices allow smooth access to cabinet interior when reopening doors.
Pre-wired and ready to plug, 115V/60Hz/1Ph, NEMA 5-15P.

· Energy efficient silicone coated and shatter-proof LED lighting provides bright, high color illumination with

Warming Potential (GWP). Blizzard R290 is easily replaceable and requires no on-site brazing. Electronically commutated (ECM) fan motors achieve rapid cooling with less energy consumption.

Heavy duty stainless steel interior / exterior with rounded corners for a hazard-free workspace.
Open spaced interior with no walls between compartments.

Full-length air duct system and airflow guard ensure optimal circulation of cold air.
Time-initiated and temperature-terminated auto defrost cycle for seamless operation.

Large capacity, corrosion-resistant condenser and evaporator coils.

Four 5" swivel casters with locks on front set and two front leg stabilizers.

Snap-in magnetic door gasket make cleaning and replacement an easy process.

Factory preset temperature, 35°F. Temperature setting range from 33°F to 54°F. Audible overheat protection alarm for compressor and condenser coil.

Project Location:

Model #:_ ___ Quantity: ____

Available Warehouse:_

EB Series Model: EBWRH2









Please visit our website for updated Energy Efficiency information

Ref/	Doors	Capacity	Shelves	Refrigerant	НР	HP Power V-Hz-Ph	Power	Power	Amps	Crated	Exterior Dimensions		
Frz/Dual	Doord	Cu. Ft.	Chicites	nonigorant			Anipo	Weight	L	D	H*		
REF	2(H)	23	3	R-290	1/4+	115-60-1	2.5	348 lbs (158kg)	29.25" (743mm)	33.125" (841mm)	77" (1956mm)		

(†) Based on evaporating temperature of 23°F (-5°C) & condensing temperature of 131°F (55°C). (►) Product capacity is calculated based on standard industry figures. (★) Reference plan view for clarification on caster/unit height. If dimensions and capacity are critical, please contact Everest Refrigeration. Blizzard R290 replacement is at the sole discretion of Everest Refrigeration. Specifications subject to change without notice.



BOTTOM MOUNT REACH-IN REFRIGERATOR BOTTOM MOUNT CONDENSING UNIT

EB Series

Model: EBWRH2

DIMENSIONAL DATA

	L	29.25" (743mm)			
External Dimensions	D	33.125" (841mm)			
	H*	77" (1956mm)			
Crated Weight		348 lbs. (158kg)			
Doors/Drawers/Lids		2(H)			
Max Weight Support (LBS)	-			
STORAGE DATA					
Net Capacity Cu. Ft. 🏲		23			
Shelves		3			
Barrels		-			
20 oz. Bottles		-			
12 oz. Bottles		-			
12 oz. Cans		-			
8" Mugs		-			
# of Pans (Top)		-			
# of Pans (Drawer)		-			
Dividers		-			
Trays		-			

ELECTRICAL DATA

Voltage	115-60-1
Full Load Amperage	2.5A
Feed Wires with Ground	3
Cord Length	9ft
NEMA Plug Type	INEMA 5-15P

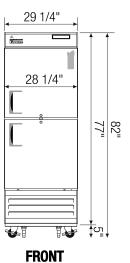
REFRIGERATION DATA

Compressor Mounting	Bottom
Refrigerant	R-290
Compressor HP	1/4+
BTU/HR [†]	1852

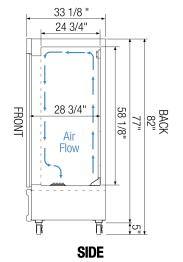
KEY

H Half Door F FD Full Door F	Refrigerator EF Refrigerator Freezer AZ Freezer JAL REF/FRZ Combo R Drawer
---------------------------------	---

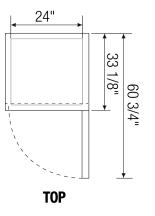
	Elevation	Right	Plan	3D	Back
KCL					



PLAN VIEW







ACCESSORIES & OPTIONS

Part Number	Description
Additional Shelving	Contact Everest Refrigeration for more information.
AJL03-00	Interchangeable Leg for Caster
CASA3-01	3" Overall Height Caster Assembly - (2) Front (2) Rear
Left Hinged Door	Contact Everest Refrigeration for more information.
SMRA01-00	Sheet Mounting Rack Assembly (2 Brackets + 4 Shelf Clips)

(†)Based on evaporating temperature of 23°F (-5°C) & condensing temperature of 131°F (55°C). (►) Product capacity is calculated based on standard industry figures. (★) Reference plan view for clarification on caster/unit height. If dimensions and capacity are critical, please contact Everest Refrigeration. Blizzard R290 replacement is at the sole discretion of Everest Refrigeration. Specifications subject to change without notice.

VER. 8/6/2019