

24" DEEP GLASS DOOR BACK BAR & DIRECT DRAW KEG REFRIGERATOR

Project	Name:
---------	-------

Model #:_

Project Location:_

__ Quantity: ____

Available Warehouse:_

EBD Series Model: EBD2-BBG-24



Refrigeration System

Side mounted, self-contained and fully detachable Blizzard R290 condensing unit uses environmentally friendly, EPA-compliant R290 refrigerant with zero (0) Ozone Depletion Potential (ODP) and three (3) Global Warming Potential (GWP). Blizzard R290 is easily replaceable and requires no on-site brazing.

- Electronically commutated (ECM) fan motors achieve rapid cooling with less energy consumption.
- Full-length air duct system ensures optimal circulation of cold air.
- Time-initiated and temperature-terminated auto defrost cycle for seamless operation.
- · Large capacity, corrosion-resistant condenser and evaporator coils.

Self-maintaining, energy-efficient condensate drain pan requires no external drains or electric heaters.
High performance, auto-reverse condenser fan motor supports compressor ventilation and condenser coil cleaning. Refer to owner's manual for full maintenance instructions.
Pre-wired and ready to plug, 115V/60Hz/1Ph, NEMA 5-15P.

Cabinet Construction

· Heavy duty stainless steel countertop with textured laminate, black vinyl exterior.

- · Open spaced interior with no walls between compartments.
- Galvanized steel interior walls and high quality stainless steel floor.
- 1 3/4" thick high density polyurethane insulation.
- Built-in caster thread receptacles for all models.

Liahtina

· Shielded LED bar lighting with on/off switch provides bright, high color illumination at lower heat output.

Doors

• Textured laminate, black vinyl exterior with galvanized steel interior and 1" thick high density polyurethane insulation for solid doors. Black PVC frames with low emissivity double glass panes for glass doors. Snap-in magnetic door gasket make cleaning and replacement an easy process.

High strength, recessed door handles for solid doors. High strength, die-cast door handles for glass doors. Pre-installed door locks keep your items safe from theft.

Draft Arms

One single faucet and one dual faucet 3" diameter, stainless steel draft arms with matching air distributors. Fully insulated and NSF certified.

Shelving

- · Two epoxy coated, steel wire shelves.
- Height adjustable stainless steel clips.

Temperature Control

- · Multi-function digital controller with easy to read LED display.
- Factory preset temperature, 35°F.
- Temperature setting range from 33°F to 54°F.
- Audible overheat protection alarm for compressor and condenser coil.

Options

- · Dual or triple faucet draft arms and matching air distributors.
- 3" or 5" swivel casters with locks.
- · 3.5" 6" height-adjustable and interchangeable legs.



Operating temperature range is 33°F ~ 54°F The Best





Please visit our website for updated Energy Efficiency information

Ref/	Doors		Capaci	t y		Shelves	Shelves Refrigerant	HP	Power V-Hz-Ph	Amps	Crated Weight	Exterior Dimensions		
Frz/Dual	20010	Cu. Ft.	Barrels	12 oz. Cans	12 oz. Bottles							L	D	H*
REF	1(SD) 1 (GD)	17	(1) 1/2	245	168	2	R-290	1/4+	115-60-1	3.5	286 lbs (130kg)	57.75" (1467mm)	24.5" (622mm)	37.25" (946mm)

(†) Based on evaporating temperature of 23°F (-5°C) & condensing temperature of 131°F (55°C). (►) Product capacity is calculated based on standard industry figures. (★) Reference plan view for clarification on caster/unit height. If dimensions and capacity are critical, please contact Everest Refrigeration. Blizzard R290 replacement is at the sole discretion of Everest Refrigeration. Specifications subject to change without notice.



24" DEEP GLASS DOOR BACK BAR & DIRECT DRAW KEG REFRIGERATOR

EBD Series

ies Model: EBD2-BBG-24

DIMENSIONAL DATA

	L	57.75" (1467mm)
External Dimensions	D	24.5" (622mm)
	H*	37.25" (946mm)
Crated Weight		286 lbs. (130kg)
Doors/Drawers/Lids		1(SD) 1(GD)
Max Weight Support (LBS)	-
STORAGE DATA		
Net Capacity Cu. Ft. 🏲		17
Shelves		2
Barrels		(1) 1/2
20 oz. Bottles		-
12 oz. Bottles		168
12 oz. Cans		245
8" Mugs		-
# of Pans (Top)		-
# of Pans (Drawer)		-
Dividers		-
Trays		-

ELECTRICAL DATA

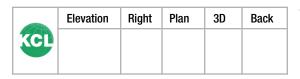
Voltage	115-60-1
Full Load Amperage	3.5A
Feed Wires with Ground	3
Cord Length	9ft
NEMA Plug Type	(••) NEMA 5-15P

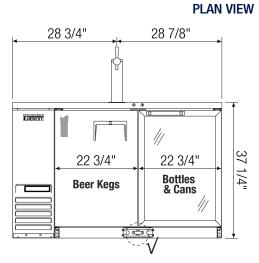
REFRIGERATION DATA

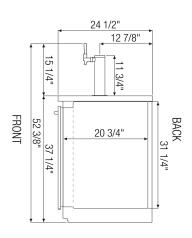
Compressor Mounting	Side
Refrigerant	R-290
Compressor HP	1/4+
BTU/HR [†]	1926

KEY

D L FD SD GD	Door Lid Half Door Full Door Solid Door Glass Door	R REF F FRZ DUAL DR	Refrigerator Refrigerator Freezer Freezer REF/FRZ Combo Drawer	
--------------------------	---	------------------------------------	---	--

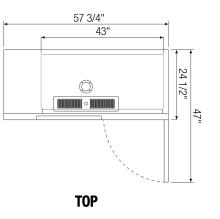












Air Flow

AIRFLOW

ACCESSORIES & OPTIONS

AJL03-00 Intercha CASA3-01 3" Overa	Everest Refrigeration for more information.
CASA3-01 3" Overa	ngoable Log for Castor
	IIYEADIE LEY IVI VASIEI
CASA5-01 5" Overa	all Height Caster Assembly - (2) Front (2) Rear
	all Height Caster Assembly - (2) Front (2) Rear
0AD01-00 2 Way A	ir Distributor
0AD02-00 3 Way A	ir Distributor
0DA01-00 Single Fa	aucet NSF Stainless Steel Draft Arm
0DA02-00 Dual Fau	ucet NSF Stainless Steel Draft Arm
ODA03-00 Triple Fa	

(†)Based on evaporating temperature of 23°F (-5°C) & condensing temperature of 131°F (55°C). (►) Product capacity is calculated based on standard industry figures. (★) Reference plan view for clarification on caster/unit height. If dimensions and capacity are critical, please contact Everest Refrigeration. Blizzard R290 replacement is at the sole discretion of Everest Refrigeration. Specifications subject to change without notice.

VER. 8/6/2019