

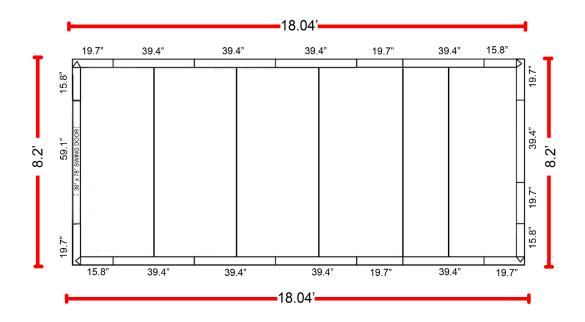
PROJECT:	
MODEL #:	
OLIA NITITY:	
QUANTITY:	

APPROVAL:

For Commercial Use Only

8.2' x 18.04' x 7.2' (Without Floor) Technical Drawing

DOOR ON 8.2' SIDE



CONSTRUCTION

Name	Model	Size	QTY
Wall Panel	WP-3982	39.4" x 82.1"	9
	WP-1982	19.7" x 82.1"	3
	WP-1982-C	19.7" x 82.1" (Corner)	4
	WP-1582-C	15.8" x 82.1" (Corner)	4
Ceiling Panel	CF-3998-H	39.4" x 98.4" (Hook)	1
	CF-3998-B	39.4" x 98.4" (Bolt)	1
	CF-3998	39.4" x 98.4"	3
	CF-1998	19.7" x 98.4"	1
Door Panel	DP-5982	59.1" x 82.1"	1
Accessories	U-Channel	592" long in total	
	Plastic Plug	136 pcs in total	

NOTE

- * 1 x CP191982 = 1 x WP-1982-C + 1 x WP-1582-C
- * 1 x WP-3982 = 2 x WP-1982 1 x CF-3998 = 2 x CF-1998

^{* &}lt;u>U-Channel:</u> For no floor boxes only (trim u-channel from door opening for roll in access).





U-Channel

Plastic Plug



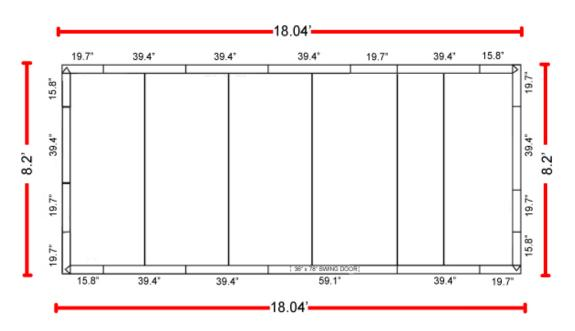
PROJECT:	
MODEL #:	
OLIANITITY.	
QUANTITY:	

APPROVAL:

For Commercial Use Only

8.2' x 18.04' x 7.2' (Without Floor) Technical Drawing

DOOR ON 18.04' SIDE



CONSTRUCTION

Name	Model	Size	QTY
Wall Panel	WP-3982	39.4" x 82.1"	9
	WP-1982	19.7" x 82.1"	3
	WP-1982-C	19.7" x 82.1" (Corner)	4
	WP-1582-C	15.8" x 82.1" (Corner)	4
Ceiling Panel	CF-3998-H	39.4" x 98.4" (Hook)	1
	CF-3998-B	39.4" x 98.4" (Bolt)	1
	CF-3998	39.4" x 98.4"	3
	CF-1998	19.7" x 98.4"	1
Door Panel	DP-5982	59.1" x 82.1"	1
Accessories	U-Channel	592" long in total	
	Plastic Plug	136 pcs in total	

NOTE

- * 1 x CP191982 = 1 x WP-1982-C + 1 x WP-1582-C
- * 1 x WP-3982 = 2 x WP-1982 1 x CF-3998 = 2 x CF-1998

^{* &}lt;u>U-Channel:</u> For no floor boxes only (trim u-channel from door opening for roll in access).





U-Channel

Plastic Plug





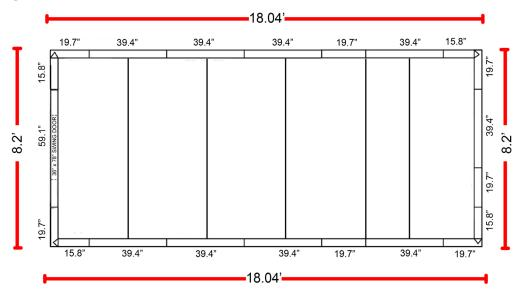
PROJECT:	
MODEL #:	
QUANTITY:	
~	

APPROVAL:

For Commercial Use Only

8.2' x 18.04' x 7.5' (With Floor) Technical Drawing

DOOR ON 8.2' SIDE



CONSTRUCTION

Name	Model	Size	QTY
Wall Panel	WP-3982	39.4" x 82.1"	9
	WP-1982	19.7" x 82.1"	3
VVali Fallel	WP-1982-C	19.7" x 82.1" (Corner)	4
	WP-1582-C	15.8" x 82.1" (Corner)	4
	CF-3998-H	39.4" x 98.4" (Hook)	1
Ceiling Panel	CF-3998-B	39.4" x 98.4" (Bolt)	1
	CF-3998	39.4" x 98.4"	3
	CF-1998	19.7" x 98.4"	1
Door Panel	DP-5982	59.1" x 82.1"	1
Floor Panel	CF-3998-H	39.4" x 98.4" (Hook)	1
	CF-3998-B	39.4" x 98.4" (Bolt)	1
	CF-3998	39.4" x 98.4"	3
	CF-1998	19.7" x 98.4"	1
Threshold Cover	DPL-0404	39" x 4"	1
Plastic Plug	134 pcs in total		

NOTE

- * 1 x CP191982 = 1 x WP-1982-C + 1 x WP-1582-C
- * 1 x WP-3982 = 2 x WP-1982 1 x CF-3998 = 2 x CF-1998



Plastic Plug



Page 992

^{*} Floor Panel = Ceiling Panel



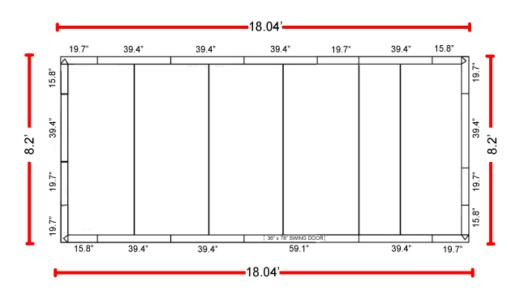
PROJECT:	
MODEL #:	
OLIANITITY.	
QUANTITY:	

APPROVAL:

For Commercial Use Only

8.2' x 18.04' x 7.5' (With Floor) Technical Drawing

DOOR ON 18.04' SIDE



CONSTRUCTION

Name	Model	Size	QTY
Wall Panel	WP-3982	39.4" x 82.1"	9
	WP-1982	19.7" x 82.1"	3
VVali Fallel	WP-1982-C	19.7" x 82.1" (Corner)	4
	WP-1582-C	15.8" x 82.1" (Corner)	4
	CF-3998-H	39.4" x 98.4" (Hook)	1
Ceiling Panel	CF-3998-B	39.4" x 98.4" (Bolt)	1
	CF-3998	39.4" x 98.4"	3
	CF-1998	19.7" x 98.4"	1
Door Panel	DP-5982	59.1" x 82.1"	1
Floor Panel	CF-3998-H	39.4" x 98.4" (Hook)	1
	CF-3998-B	39.4" x 98.4" (Bolt)	1
	CF-3998	39.4" x 98.4"	3
	CF-1998	19.7" x 98.4"	1
Threshold Cover	DPL-0404	39" x 4"	1
Plastic Plug	134 pcs in total		

NOTE

- * 1 x CP191982 = 1 x WP-1982-C + 1 x WP-1582-C
- * 1 x WP-3982 = 2 x WP-1982 1 x CF-3998 = 2 x CF-1998



Plastic Plug



^{*} Floor Panel = Ceiling Panel