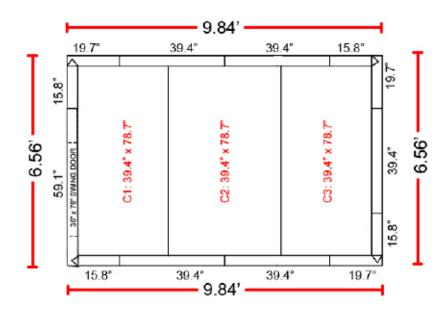


| PROJECT:  |  |
|-----------|--|
| MODEL #:  |  |
| QUANTITY: |  |
| QO/MITTI  |  |

APPROVAL:

For Commercial Use Only

6.56' x 9.84' x 7.5' (Without Floor) Technical Drawing DOOR ON 6.56' SIDE



### **CONSTRUCTION**

| Name          | Model        | Size                   | QTY |
|---------------|--------------|------------------------|-----|
| Wall Panel    | WP-3982      | 39.4" x 82.1"          | 5   |
|               | WP-1982-C    | 19.7" x 82.1" (Corner) | 3   |
|               | WP-1582-C    | 15.8" x 82.1" (Corner) | 4   |
| Ceiling Panel | CF-3978-H    | 39.4" x 78.7" (Hook)   | 1   |
|               | CF-3978-B    | 39.4" x 78.7" (Bolt)   | 1   |
|               | CF-3978      | 39.4" x 78.7"          | 1   |
| Door Panel    | DP-5982-C    | 59.1" x 82.1" (Corner) | 1   |
| Accessories   | U-Channel    | 354" long in total     |     |
|               | Plastic Plug | 78 pcs in total        |     |

- \* 1 x WP-3982 = 2 x WP-1982 1 x CF-3978 = 2 x CF-1978
- \* 1 x CP191982 = 1 x WP-1982-C + 1 x WP-1582-C

<sup>\* &</sup>lt;u>U-Channel: For no floor boxes only (trim u-channel from door opening for roll in access).</u>





U-Channel

Plastic Plug

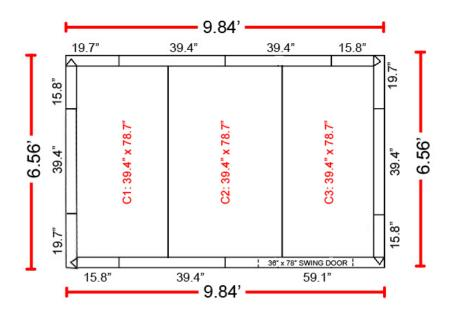


| PROJECT:  |  |
|-----------|--|
| MODEL #:  |  |
| WODLL #.  |  |
| QUANTITY: |  |
|           |  |

APPROVAL:

For Commercial Use Only

6.56' x 9.84' x 7.5' (Without Floor) Technical Drawing DOOR ON 9.84' SIDE



### CONSTRUCTION

| Name          | Model        | Size                   | QTY |
|---------------|--------------|------------------------|-----|
| Wall Panel    | WP-3982      | 39.4" x 82.1"          | 5   |
|               | WP-1982-C    | 19.7" x 82.1" (Corner) | 3   |
|               | WP-1582-C    | 15.8" x 82.1" (Corner) | 4   |
| Ceiling Panel | CF-3978-H    | 39.4" x 78.7" (Hook)   | 1   |
|               | CF-3978-B    | 39.4" x 78.7" (Bolt)   | 1   |
|               | CF-3978      | 39.4" x 78.7"          | 1   |
| Door Panel    | DP-5982-C    | 59.1" x 82.1" (Corner) | 1   |
| Accessories   | U-Channel    | 354" long in total     | ·   |
|               | Plastic Plug | 78 pcs in total        |     |

- \* 1 x WP-3982 = 2 x WP-1982 1 x CF-3978 = 2 x CF-1978
- \* 1 x CP191982 = 1 x WP-1982-C + 1 x WP-1582-C
- \* <u>U-Channel:</u> For no floor boxes only (trim u-channel from door opening for roll in access).





U-Channel

Plastic Plug



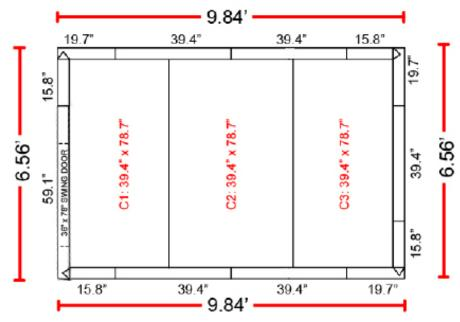


| PROJECT:    |  |
|-------------|--|
| MODEL #:    |  |
| QUANTITY:   |  |
| Q0/11/1111. |  |

APPROVAL:

For Commercial Use Only

6.56' x 9.84' x 7.5' (With Floor) Technical Drawing DOOR ON 6.56' SIDE



### CONSTRUCTION

| Name            | Model           | Size                   | QTY |
|-----------------|-----------------|------------------------|-----|
|                 | WP-3982         | 39.4" x 82.1"          | 5   |
| Wall Panel      | WP-1982-C       | 19.7" x 82.1" (Corner) | 3   |
|                 | WP-1582-C       | 15.8" x 82.1" (Corner) | 4   |
|                 | CF-3978-H       | 39.4" x 78.7" (Hook)   | 1   |
| Ceiling Panel   | CF-3978-B       | 39.4" x 78.7" (Bolt)   | 1   |
|                 | CF-3978         | 39.4" x 78.7"          | 1   |
| Door Panel      | DP-5982-C       | 59.1" x 82.1" (Corner) | 1   |
| Floor Panel     | CF-3978-H       | 39.4" x 78.7" (Hook)   | 1   |
|                 | CF-3978-B       | 39.4" x 78.7" (Bolt)   | 1   |
|                 | CF-3978         | 39.4" x 78.7"          | 1   |
| Threshold Cover | DPL-0404        | 39" x 4"               | 1   |
| Plastic Plug    | 80 pcs in total |                        |     |

- \* 1 x WP-3982 = 2 x WP-1982 1 x CF-3978 = 2 x CF-1978
- \* 1 x CP191982 = 1 x WP-1982-C + 1 x WP-1582-C





<sup>\*</sup> Floor Panel = Ceiling Panel

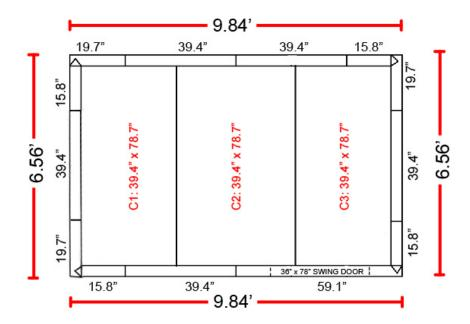


| PROJECT:     |  |
|--------------|--|
| MODEL #:     |  |
| OLIA NITITY: |  |
| QUANTITY:    |  |

APPROVAL:

For Commercial Use Only

6.56' x 9.84' x 7.5' (With Floor) Technical Drawing DOOR ON 9.84' SIDE



### **CONSTRUCTION**

| Name            | Model           | Size                   | QTY |
|-----------------|-----------------|------------------------|-----|
| Wall Panel      | WP-3982         | 39.4" x 82.1"          | 5   |
|                 | WP-1982-C       | 19.7" x 82.1" (Corner) | 3   |
|                 | WP-1582-C       | 15.8" x 82.1" (Corner) | 4   |
| Ceiling Panel   | CF-3978-H       | 39.4" x 78.7" (Hook)   | 1   |
|                 | CF-3978-B       | 39.4" x 78.7" (Bolt)   | 1   |
|                 | CF-3978         | 39.4" x 78.7"          | 1   |
| Door Panel      | DP-5982-C       | 59.1" x 82.1" (Corner) | 1   |
| Floor Panel     | CF-3978-H       | 39.4" x 78.7" (Hook)   | 1   |
|                 | CF-3978-B       | 39.4" x 78.7" (Bolt)   | 1   |
|                 | CF-3978         | 39.4" x 78.7"          | 1   |
| Threshold Cover | DPL-0404        | 39" x 4"               | 1   |
| Plastic Plug    | 80 pcs in total |                        |     |

- \* 1 x WP-3982 = 2 x WP-1982 1 x CF-3978 = 2 x CF-1978
- \* 1 x CP191982 = 1 x WP-1982-C + 1 x WP-1582-C



Plastic Plug



<sup>\*</sup> Floor Panel = Ceiling Panel