

**Indoor Walk-in Box** 

**PROJECT:** 

MODEL #:

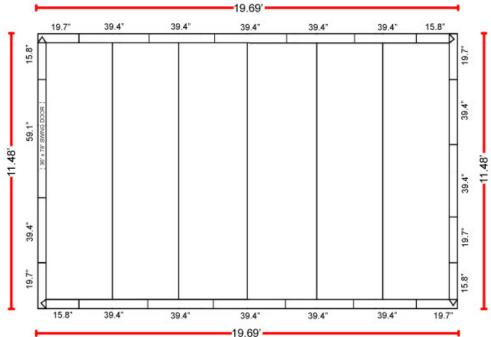
QUANTITY:

APPROVAL:

For Commercial Use Only

## 11.48' x 19.69' x 7.5' (With Floor) Technical Drawing

DOOR ON 11.48' SIDE

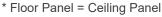


## **CONSTRUCTION**

Name	Model	Size	QTY
Wall Panel	WP-3982	39.4" x 82.1"	13
	WP-1982	19.7" x 82.1"	1
	WP-1982-C	19.7" x 82.1" (Corner)	4
	WP-1582-C	15.8" x 82.1" (Corner)	4
Ceiling Panel	CF-39138-H	39.4" x 137.8" (Hook)	1
	CF-39138-B	39.4" x 137.8" (Bolt)	1
	CF-39138	39.4" x 137.8"	4
Door Panel	DP-5982	59.1" x 82.1"	1
Floor Panel	CF-39138-H	39.4" x 137.8" (Hook)	1
	CF-39138-B	39.4" x 137.8" (Bolt)	1
	CF-39138	39.4" x 137.8"	4
Threshold Cover	DPL-0404	39" x 4"	1
Plastic Plug	158 pcs in total		

**NOTE** \* 1 x CP191982 = 1 x WP-1982-C + 1 x WP-1582-C

\* 1 x WP-3982 = 2 x WP-1982 1 x CF-39138 = 2 x CF-19138





Plastic Plug



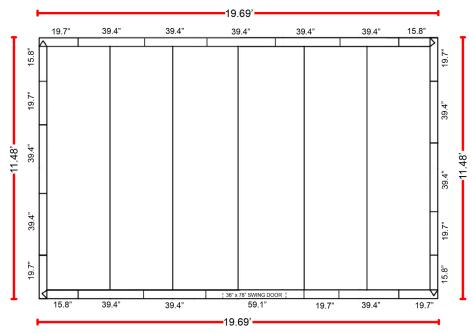


**Indoor Walk-in Box** 

**PROJECT:** MODEL #: QUANTITY: APPROVAL:

For Commercial Use Only

## 11.48' x 19.69' x 7.5' (With Floor) Technical Drawing DOOR ON 19.69' SIDE

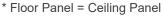


## **CONSTRUCTION**

Name	Model	Size	QTY
Wall Panel	WP-3982	39.4" x 82.1"	12
	WP-1982	19.7" x 82.1"	3
	WP-1982-C	19.7" x 82.1" (Corner)	4
	WP-1582-C	15.8" x 82.1" (Corner)	4
Ceiling Panel	CF-39138-H	39.4" x 137.8" (Hook)	1
	CF-39138-B	39.4" x 137.8" (Bolt)	1
	CF-39138	39.4" x 137.8"	4
Door Panel	DP-5982	59.1" x 82.1"	1
Floor Panel	CF-39138-H	39.4" x 137.8" (Hook)	1
	CF-39138-B	39.4" x 137.8" (Bolt)	1
	CF-39138	39.4" x 137.8"	4
Threshold Cover	DPL-0404	39" x 4"	1
Plastic Plug	158 pcs in total		

**NOTE** \* 1 x CP191982 = 1 x WP-1982-C + 1 x WP-1582-C

\* 1 x WP-3982 = 2 x WP-1982 1 x CF-39138 = 2 x CF-19138





Plastic Plug

