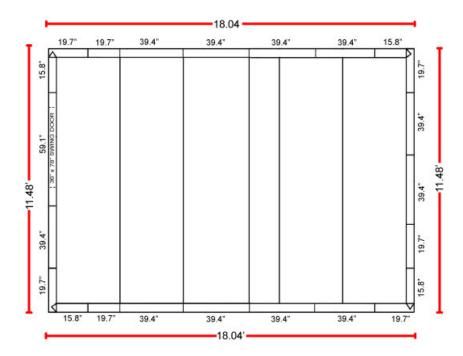


PROJECT:	
MODEL #:	
QUANTITY:	
QUANTITI.	

APPROVAL:

For Commercial Use Only

11.48' x 18.04' x 7.5' (Without Floor) Technical Drawing DOOR ON 11.48' SIDE



CONSTRUCTION

Name	Model	Size	QTY
Wall Panel	WP-3982	39.4" x 82.1"	11
	WP-1982	19.7" x 82.1"	3
	WP-1982-C	19.7" x 82.1" (Corner)	4
	WP-1582-C	15.8" x 82.1" (Corner)	4
Ceiling Panel	CF-39138-H	39.4" x 137.8" (Hook)	1
	CF-39138-B	39.4" x 137.8" (Bolt)	1
	CF-39138	39.4" x 137.8"	3
	CF-19138	39.4" x 137.8"	1
Door Panel	DP-5982	59.1" x 82.1"	1
Accessories	U-Channel	630" long in total	
	Plastic Plug	144 pcs in total	

NOTE

- * 1 x CP191982 = 1 x WP-1982-C + 1 x WP-1582-C
- * 1 x WP-3982 = 2 x WP-1982 1 x CF-39118 = 2 x CF-19138

^{*} U-Channel: For no floor boxes only (trim u-channel from door opening for roll in access).





U-Channel

Plastic Plug

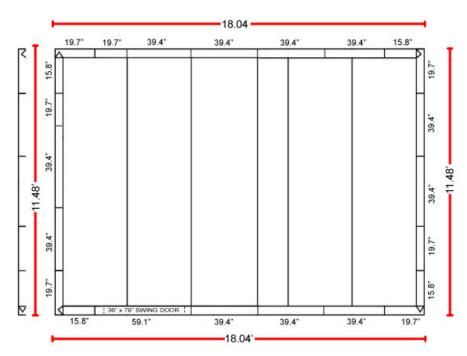


PROJECT:	
MODEL #:	
MODEL #:	
QUANTITY:	

APPROVAL:

For Commercial Use Only

11.48' x 18.04' x 7.5' (Without Floor) Technical Drawing DOOR ON 18.04' SIDE



CONSTRUCTION

Name	Model	Size	QTY
Wall Panel	WP-3982	39.4" x 82.1"	11
	WP-1982	19.7" x 82.1"	3
	WP-1982-C	19.7" x 82.1" (Corner)	4
	WP-1582-C	15.8" x 82.1" (Corner)	4
Ceiling Panel	CF-39138-H	39.4" x 137.8" (Hook)	1
	CF-39138-B	39.4" x 137.8" (Bolt)	1
	CF-39138	39.4" x 137.8"	3
	CF-19138	39.4" x 137.8"	1
Door Panel	DP-5982	59.1" x 82.1"	1
Accessories	U-Channel	630" long in total	
	Plastic Plug	144 pcs in total	

NOTE

- * 1 x CP191982 = 1 x WP-1982-C + 1 x WP-1582-C
- * 1 x WP-3982 = 2 x WP-1982 1 x CF-39118 = 2 x CF-19138

^{*} U-Channel: For no floor boxes only (trim u-channel from door opening for roll in access).





U-Channel

Plastic Plug



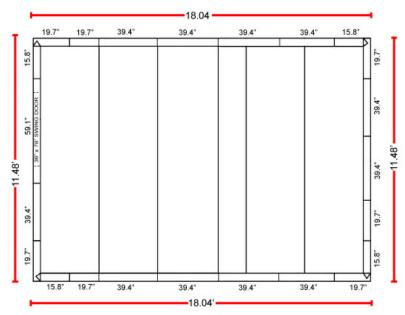


PROJECT:	
MODEL #:	
QUANTITY:	

APPROVAL:

For Commercial Use Only

11.48' x 18.04' x 7.5' (With Floor) Technical Drawing DOOR ON 11.48' SIDE



CONSTRUCTION

Name	Model	Size	QTY	
Wall Panel	WP-3982	39.4" x 82.1"	11	
	WP-1982	19.7" x 82.1"	3	
Wall Pallel	WP-1982-C	19.7" x 82.1" (Corner)	4	
	WP-1582-C	15.8" x 82.1" (Corner)	4	
	CF-39138-H	39.4" x 137.8" (Hook)	1	
Coiling Panal	CF-39138-B	39.4" x 137.8" (Bolt)	1	
Ceiling Panel	CF-39138	39.4" x 137.8"	3	
	CF-19138	39.4" x 137.8"	1	
Door Panel	DP-5982	59.1" x 82.1"	1	
Floor Panel	CF-39138-H	39.4" x 137.8" (Hook)	1	
	CF-39138-B	39.4" x 137.8" (Bolt)	1	
	CF-39138	39.4" x 137.8"	3	
	CF-19138	39.4" x 137.8"	1	
Threshold Cover	DPL-0404	39" x 4"	1	
Plastic Plug	148 pcs in total	148 pcs in total		

NOTE * 1 x CP191982 = 1 x WP-1982-C + 1 x WP-1582-C

* 1 x WP-3982 = 2 x WP-1982 1 x CF-39138 = 2 x CF-19138

* Floor Panel = Ceiling Panel



Plastic Plug

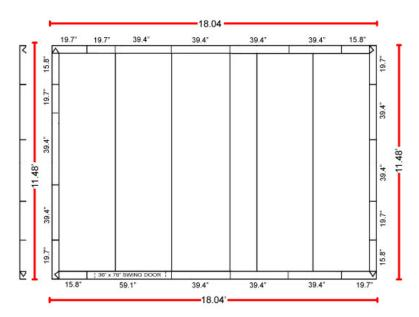


PROJECT:	
MODEL #:	
QUANTITY:	

APPROVAL:

For Commercial Use Only

11.48' x 18.04' x 7.5' (With Floor) Technical Drawing DOOR ON 18.04' SIDE



CONSTRUCTION

Name	Model	Size	QTY
Wall Panel	WP-3982	39.4" x 82.1"	11
	WP-1982	19.7" x 82.1"	3
	WP-1982-C	19.7" x 82.1" (Corner)	4
	WP-1582-C	15.8" x 82.1" (Corner)	4
Ceiling Panel	CF-39138-H	39.4" x 137.8" (Hook)	1
	CF-39138-B	39.4" x 137.8" (Bolt)	1
	CF-39138	39.4" x 137.8"	3
	CF-19138	39.4" x 137.8"	1
Door Panel	DP-5982	59.1" x 82.1"	1
Floor Panel	CF-39138-H	39.4" x 137.8" (Hook)	1
	CF-39138-B	39.4" x 137.8" (Bolt)	1
	CF-39138	39.4" x 137.8"	3
	CF-19138	39.4" x 137.8"	1
Threshold Cover	DPL-0404	39" x 4"	1
Plastic Plug	148 pcs in total		

NOTE * 1 x CP191982 = 1 x WP-1982-C + 1 x WP-1582-C

* 1 x WP-3982 = 2 x WP-1982 1 x CF-39138 = 2 x CF-19138

* Floor Panel = Ceiling Panel



Plastic Plug

USR Brands, Inc.