

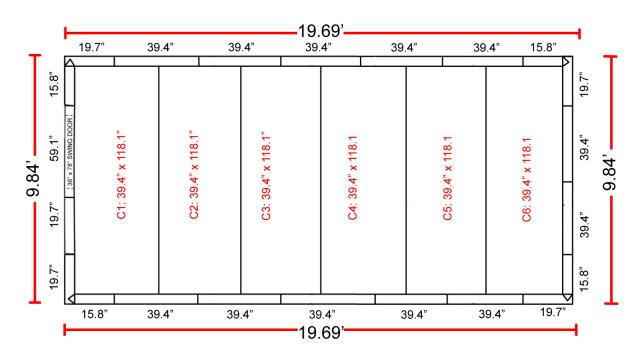
PROJECT:	
MODEL #:	
MODEL #:	
QUANTITY:	

APPROVAL:

For Commercial Use Only

9.84' x 19.69' x 7.2' (Without Floor) Technical Drawing

DOOR ON 9.84' SIDE



CONSTRUCTION

Name	Model	Size	QTY
Wall Panel	WP-3982	39.4" x 82.1"	12
	WP-1982	19.7" x 82.1"	1
	WP-1982-C	19.7" x 82.1" (Corner)	4
	WP-1582-C	15.8" x 82.1" (Corner)	4
Ceiling Panel	CF-39118-H	39.4" x 118.1" (Hook)	1
	CF-39118-B	39.4" x 118.1" (Bolt)	1
	CF-39118	39.4" x 118.1"	4
Door Panel	DP-5982	59.1" x 82.1"	1
Accessories	U-Channel	596" long in total	
	Plastic Plug	124 pcs in total	

NOTE

- * 1 x CP191982 = 1 x WP-1982-C + 1 x WP-1582-C
- * 1 x WP-3982 = 2 x WP-1982 1 x CF-39118 = 2 x CF-19118

^{* &}lt;u>U-Channel: For no floor boxes only (trim u-channel from door opening</u> for roll in access).





U-Channel

Plastic Plug





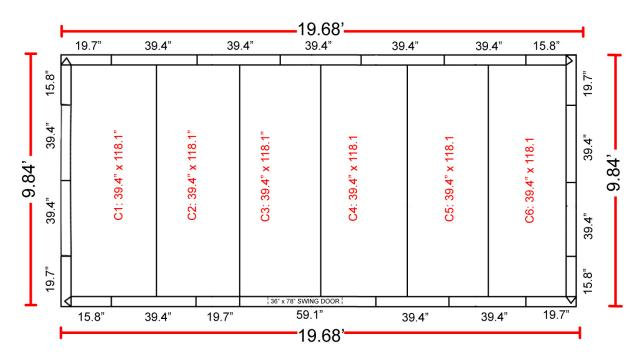
PROJECT:	
MODEL #:	
QUANTITY:	

APPROVAL:

For Commercial Use Only

9.84' x 19.69' x 7.2' (Without Floor) Technical Drawing

DOOR ON 19.69' SIDE



CONSTRUCTION

Name	Model	Size	QTY
Wall Panel	WP-3982	39.4" x 82.1"	12
	WP-1982	19.7" x 82.1"	1
	WP-1982-C	19.7" x 82.1" (Corner)	4
	WP-1582-C	15.8" x 82.1" (Corner)	4
Ceiling Panel	CF-39118-H	39.4" x 118.1" (Hook)	1
	CF-39118-B	39.4" x 118.1" (Bolt)	1
	CF-39118	39.4" x 118.1"	4
Door Panel	DP-5982	59.1" x 82.1"	1
Accessories	U-Channel	596" long in total	·
	Plastic Plug	124 pcs in total	

NOTE

- * 1 x CP191982 = 1 x WP-1982-C + 1 x WP-1582-C
- * 1 x WP-3982 = 2 x WP-1982 1 x CF-39118 = 2 x CF-19118
- * <u>U-Channel: For no floor boxes only (trim u-channel from door opening</u> for roll in access).





U-Channel

Plastic Plug






PROJECT:		
MODEL #:		
QUANTITY:		

APPROVAL:

For Commercial Use Only

9.84' x 19.69' x 7.5' (With Floor) Technical Drawing DOOR ON 9.84' SIDE



19.69

CONSTRUCTION

Name	Model	Size	QTY
Wall Panel	WP-3982	39.4" x 82.1"	12
	WP-1982	19.7" x 82.1"	1
VVali Fallei	WP-1982-C	19.7" x 82.1" (Corner)	4
	WP-1582-C	15.8" x 82.1" (Corner)	4
Ceiling Panel	CF-39118-H	39.4" x 118.1" (Hook)	1
	CF-39118-B	39.4" x 118.1" (Bolt)	1
	CF-39118	39.4" x 118.1"	4
Door Panel	DP-5982	59.1" x 82.1"	1
Floor Panel	CF-39118-H	39.4" x 118.1" (Hook)	1
	CF-39118-B	39.4" x 118.1" (Bolt)	1
	CF-39118	39.4" x 118.1"	4
Threshold Cover	DPL-0404	39" x 4"	1
Plastic Plug	148 pcs in total		

NOTE * 1 x CP191982 = 1 x WP-1982-C + 1 x WP-1582-C



Plastic Plug



Phone: 800-764-1172 | www.usrbrands.com | sales@usrbrands.com

^{* 1} x WP-3982 = 2 x WP-1982 1 x CF-39118 = 2 x CF-19118

^{*} Floor Panel = Ceiling Panel

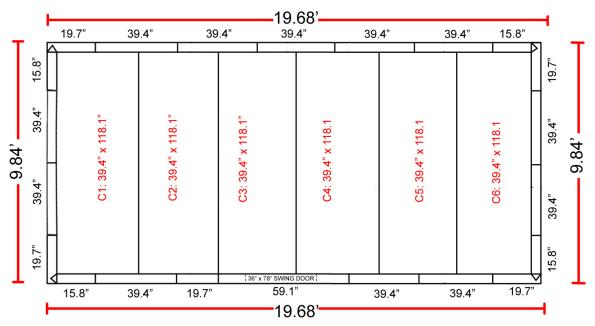


PROJECT:	
MODEL #:	
QUANTITY:	

APPROVAL:

For Commercial Use Only

9.84' x 19.69' x 7.5' (With Floor) Technical Drawing DOOR ON 19.69' SIDE



CONSTRUCTION

Name	Model	Size	QTY
Wall Panel	WP-3982	39.4" x 82.1"	12
	WP-1982	19.7" x 82.1"	1
VVali Fallei	WP-1982-C	19.7" x 82.1" (Corner)	4
	WP-1582-C	15.8" x 82.1" (Corner)	4
Ceiling Panel	CF-39118-H	39.4" x 118.1" (Hook)	1
	CF-39118-B	39.4" x 118.1" (Bolt)	1
	CF-39118	39.4" x 118.1"	4
Door Panel	DP-5982	59.1" x 82.1"	1
Floor Panel	CF-39118-H	39.4" x 118.1" (Hook)	1
	CF-39118-B	39.4" x 118.1" (Bolt)	1
	CF-39118	39.4" x 118.1"	4
Threshold Cover	DPL-0404	39" x 4"	1
Plastic Plug	148 pcs in total		

NOTE * 1 x CP191982 = 1 x WP-1982-C + 1 x WP-1582-C



Plastic Plug



Phone: 800-764-1172 | www.usrbrands.com | sales@usrbrands.com

^{* 1} x WP-3982 = 2 x WP-1982 1 x CF-39118 = 2 x CF-19118

^{*} Floor Panel = Ceiling Panel