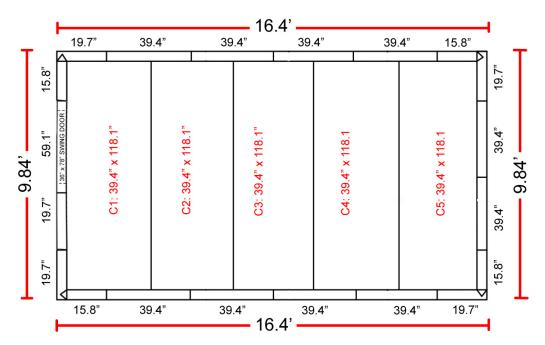


PROJECT: MODEL #: QUANTITY: APPROVAL:

For Commercial Use Only

9.84' x 16.4' x 7.2' (Without Floor) Technical Drawing

DOOR ON 9.84' SIDE



CONSTRUCTION

Name	Model	Size	QTY
Wall Panel	WP-3982	39.4" x 82.1"	10
	WP-1982	19.7" x 82.1"	1
	WP-1982-C	19.7" x 82.1" (Corner)	4
	WP-1582-C	15.8" x 82.1" (Corner)	4
Ceiling Panel	CF-39118-H	39.4" x 118.1" (Hook)	1
	CF-39118-B	39.4" x 118.1" (Bolt)	1
	CF-39118	39.4" x 118.1"	3
Door Panel	DP-5982	59.1" x 82.1"	1
Accessories	U-Channel	596" long in total	
	Plastic Plug	124 pcs in total	

NOTE

* 1 x CP191982 = 1 x WP-1982-C + 1 x WP-1582-C

* 1 x WP-3982 = 2 x WP-1982 1 x CF-39118 = 2 x CF-19118

* U-Channel: For no floor boxes only (trim u-channel from door opening for roll in access).



U-Channel

Plastic Plug



USR Brands, Inc.

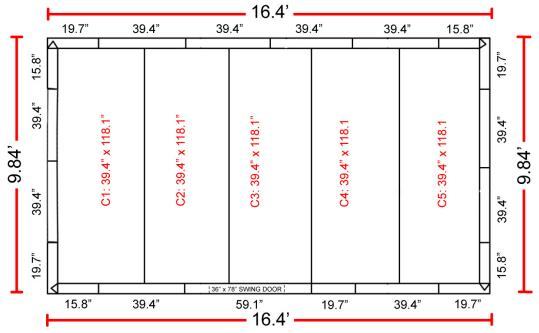


PROJECT: MODEL #: QUANTITY: APPROVAL:

For Commercial Use Only

9.84' x 16.4' x 7.2' (Without Floor) Technical Drawing

DOOR ON 16.4' SIDE



CONSTRUCTION

Name	Model	Size	QTY
Wall Panel	WP-3982	39.4" x 82.1"	10
	WP-1982	19.7" x 82.1"	1
	WP-1982-C	19.7" x 82.1" (Corner)	4
	WP-1582-C	15.8" x 82.1" (Corner)	4
Ceiling Panel	CF-39118-H	39.4" x 118.1" (Hook)	1
	CF-39118-B	39.4" x 118.1" (Bolt)	1
	CF-39118	39.4" x 118.1"	3
Door Panel	DP-5982	59.1" x 82.1"	1
Accessories	U-Channel	596" long in total	
	Plastic Plug	124 pcs in total	

NOTE

* 1 x CP191982 = 1 x WP-1982-C + 1 x WP-1582-C

* 1 x WP-3982 = 2 x WP-1982 1 x CF-39118 = 2 x CF-19118

* <u>U-Channel: For no floor boxes only (trim u-channel from door opening</u> for roll in access).



U-Channel

Plastic Plug





PROJECT:

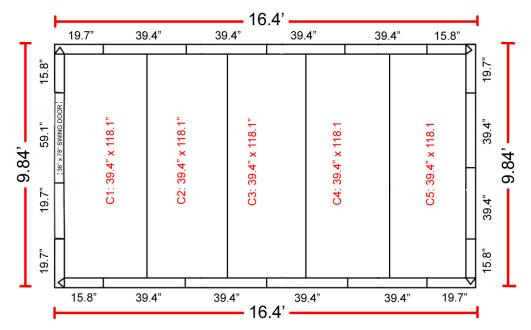
MODEL #:

QUANTITY:

APPROVAL:

For Commercial Use Only





CONSTRUCTION

Name	Model	Size	QTY
Wall Panel	WP-3982	39.4" x 82.1"	10
	WP-1982	19.7" x 82.1"	1
	WP-1982-C	19.7" x 82.1" (Corner)	4
	WP-1582-C	15.8" x 82.1" (Corner)	4
Ceiling Panel	CF-39118-H	39.4" x 118.1" (Hook)	1
	CF-39118-B	39.4" x 118.1" (Bolt)	1
	CF-39118	39.4" x 118.1"	3
Door Panel	DP-5982	59.1" x 82.1"	1
Floor Panel	CF-39118-H	39.4" x 118.1" (Hook)	1
	CF-39118-B	39.4" x 118.1" (Bolt)	1
	CF-39118	39.4" x 118.1"	3
Threshold Cover	DPL-0404	39" x 4"	1
Plastic Plug	128 pcs in total	· · · · · ·	

NOTE * 1 x CP191982 = 1 x WP-1982-C + 1 x WP-1582-C

* 1 x WP-3982 = 2 x WP-1982 1 x CF-39118 = 2 x CF-19118

* Floor Panel = Ceiling Panel



Plastic Plug





PROJECT:

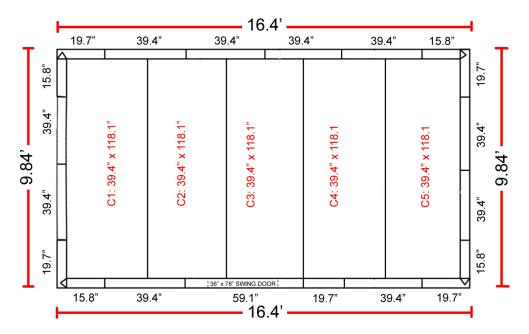
MODEL #:

QUANTITY:

APPROVAL:

For Commercial Use Only

9.84' x 16.4' x 7.5' (With Floor) Technical Drawing DOOR ON 16.4' SIDE



CONSTRUCTION

Name	Model	Size	QTY
Wall Panel	WP-3982	39.4" x 82.1"	10
	WP-1982	19.7" x 82.1"	1
	WP-1982-C	19.7" x 82.1" (Corner)	4
	WP-1582-C	15.8" x 82.1" (Corner)	4
Ceiling Panel	CF-39118-H	39.4" x 118.1" (Hook)	1
	CF-39118-B	39.4" x 118.1" (Bolt)	1
	CF-39118	39.4" x 118.1"	3
Door Panel	DP-5982	59.1" x 82.1"	1
Floor Panel	CF-39118-H	39.4" x 118.1" (Hook)	1
	CF-39118-B	39.4" x 118.1" (Bolt)	1
	CF-39118	39.4" x 118.1"	3
Threshold Cover	DPL-0404	39" x 4"	1
Plastic Plug	128 pcs in total	· · · · · ·	

NOTE * 1 x CP191982 = 1 x WP-1982-C + 1 x WP-1582-C

- * 1 x WP-3982 = 2 x WP-1982 1 x CF-39118 = 2 x CF-19118
- * Floor Panel = Ceiling Panel



Plastic Plug

