

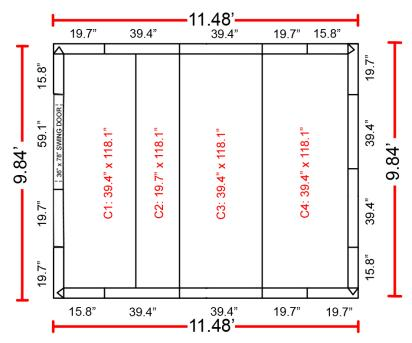
110051 "	
MODEL #:	
WODEL III.	
QUANTITY:	

APPROVAL:

For Commercial Use Only

9.84' x 11.48' x 7.5' (Without Floor) Technical Drawing

DOOR ON 9.84' SIDE



CONSTRUCTION

Name	Model	Size	QTY
Wall Panel	WP-3982	39.4" x 82.1"	6
	WP-1982	19.7" x 82.1"	3
	WP-1982-C	19.7" x 82.1" (Corner)	4
	WP-1582-C	15.8" x 82.1" (Corner)	4
Ceiling Panel	CF-39118-H	39.4" x 118.1" (Hook)	1
	CF-39118-B	39.4" x 118.1" (Bolt)	1
	CF-39118	39.4" x 118.1"	1
	CF-19118	19.7" x 118.1"	1
Door Panel	DP-5982	59.1" x 82.1"	1
Accessories	U-Channel	472" long in total	
	Plastic Plug	104 pcs in total	

NOTE

- * 1 x CP191982 = 1 x WP-1982-C + 1 x WP-1582-C
- * 1 x WP-3982 = 2 x WP-1982 1 x CF-39118 = 2 x CF-19118

^{*} U-Channel: For no floor boxes only (trim u-channel from door opening for roll in access).





U-Channel Plastic Plug





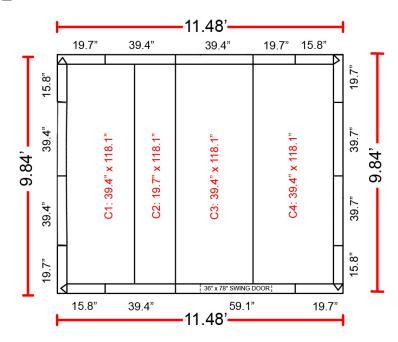
PROJECT:	
MODEL #:	
OLIA NITITY:	
QUANTITY:	

APPROVAL:

For Commercial Use Only

9.84' x 11.48' x 7.5' (Without Floor) Technical Drawing

DOOR ON 11.48' SIDE



CONSTRUCTION

Name	Model	Size	QTY
Wall Panel	WP-3982	39.4" x 82.1"	7
	WP-1982	19.7" x 82.1"	1
	WP-1982-C	19.7" x 82.1" (Corner)	4
	WP-1582-C	15.8" x 82.1" (Corner)	4
Ceiling Panel	CF-39118-H	39.4" x 118.1" (Hook)	1
	CF-39118-B	39.4" x 118.1" (Bolt)	1
	CF-39118	39.4" x 118.1"	1
	CF-19118	19.7" x 118.1"	1
Door Panel	DP-5982	59.1" x 82.1"	1
Accessories	U-Channel	472" long in total	
	Plastic Plug	104 pcs in total	

NOTE

- * 1 x CP191982 = 1 x WP-1982-C + 1 x WP-1582-C
- * 1 x WP-3982 = 2 x WP-1982 1 x CF-39118 = 2 x CF-19118

^{*} U-Channel: For no floor boxes only (trim u-channel from door opening for roll in access).





U-Channel

Plastic Plug

USR Brands, Inc.



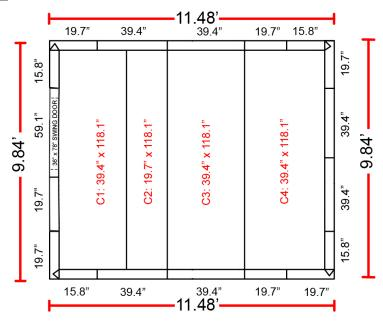
PROJECT:	
MODEL #:	
QUANTITY:	

APPROVAL:

For Commercial Use Only

9.84' x 11.48' x 7.5' (With Floor) Technical Drawing

DOOR ON 9.84' SIDE



CONSTRUCTION

Name	Model	Size	QTY
Wall Panel	WP-3982	39.4" x 82.1"	6
	WP-1982	19.7" x 82.1"	3
	WP-1982-C	19.7" x 82.1" (Corner)	4
	WP-1582-C	15.8" x 82.1" (Corner)	4
Ceiling Panel	CF-39118-H	39.4" x 118.1" (Hook)	1
	CF-39118-B	39.4" x 118.1" (Bolt)	1
	CF-39118	39.4" x 118.1"	1
	CF-19118	19.7" x 118.1"	1
Door Panel	DP-5982	59.1" x 82.1"	1
Floor Panel	CF-39118-H	39.4" x 118.1" (Hook)	1
	CF-39118-B	39.4" x 118.1" (Bolt)	1
	CF-39118	39.4" x 118.1"	1
	CF-19118	19.7" x 118.1"	1
Threshold Cover	DPL-0404	39" x 4"	1
Plastic Plug	104 pcs in total		

NOTE * 1 x CP191982 = 1 x WP-1982-C + 1 x WP-1582-C



Plastic Plug



^{* 1} x WP-3982 = 2 x WP-1982 1 x CF-39118 = 2 x CF-19118

^{*} Floor Panel = Ceiling Panel



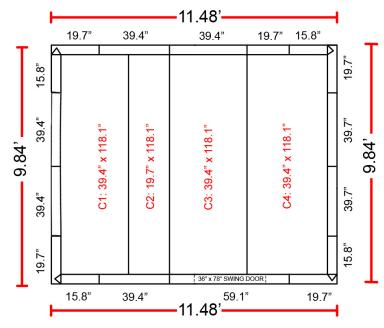
PROJECT:	
MODEL #:	
OLIANITITY.	
QUANTITY:	

APPROVAL:

For Commercial Use Only

9.84' x 11.48' x 7.5' (With Floor) Technical Drawing

DOOR ON 11.48' SIDE



CONSTRUCTION

Name	Model	Size	QTY
Wall Panel	WP-3982	39.4" x 82.1"	7
	WP-1982	19.7" x 82.1"	1
	WP-1982-C	19.7" x 82.1" (Corner)	4
	WP-1582-C	15.8" x 82.1" (Corner)	4
Ceiling Panel	CF-39118-H	39.4" x 118.1" (Hook)	1
	CF-39118-B	39.4" x 118.1" (Bolt)	1
	CF-39118	39.4" x 118.1"	1
	CF-19118	19.7" x 118.1"	1
Door Panel	DP-5982	59.1" x 82.1"	1
Floor Panel	CF-39118-H	39.4" x 118.1" (Hook)	1
	CF-39118-B	39.4" x 118.1" (Bolt)	1
	CF-39118	39.4" x 118.1"	1
	CF-19118	19.7" x 118.1"	1
Threshold Cover	DPL-0404	39" x 4"	1
Plastic Plug	104 pcs in total		

NOTE * 1 x CP191982 = 1 x WP-1982-C + 1 x WP-1582-C

* 1 x WP-3982 = 2 x WP-1982 1 x CF-39118 = 2 x CF-19118



Plastic Plug



^{*} Floor Panel = Ceiling Panel