

3779 Champion Blvd., Winston-Salem, NC 27105 1-888-845-9800 Fax# 1-336-245-6453 http://www.Beverage-Air.com

# Commercial Refrigeration Equipment General Specification

### MS SERIES—MIX & BULK MILK STORAGE

Available in 58" and 68" width. Units are ideal for storing mix and bulk milk.

### **CABINET CONSTRUCTION**

Standard, cabinet exterior is constructed of heavy-duty white coated steel. Stainless exterior options available. Equipped with 2" stainless steel top. Doors are self-closing and include key locks. Magnetic door gaskets provide positive door sealing. Doors are field reversible with hinge kit accessory.

Standard interior construction utilizes galvanized steel walls and ceiling. Reinforced floor and doorsills are made from heavy-duty stainless steel to provide long lasting service.

Interior, incandescent, lighting is standard with manual on/off switch.

Foamed-in-place CFC and HCFC-free polyurethane insulation enhances the structural strength of the cabinet and helps increase energy efficiency.

### **REFRIGERATION**

Lift-out refrigeration system uses R134a refrigerant, which is CFC and HCFC-free for compliance with environmental safety concerns.

Condensate elimination is automatic and non-electric.


### **ELECTRICAL**

Units wired at factory and ready for connection to a 115/60/1 phase, 15 amp dedicated outlet. 8' long cord and plug set included.

### **SPECIAL FEATURES**

Three sizes of syrup rails available (optional)
 3 jar rail: 15 5/8" W x 8 3/8" D x 10 19/32" H
 6 jar rail: 29 13/32" W x 8 3/8" D x 10 19/32" H
 9 jar rail: 43 3/16" W x 8 3/8" D x 10 19/32" H

• Six fruit jar inserts available (optional)



# MIX & BULK MILK STORAGE MS SERIES

MODELS: MS58 MS68



MS58 (white exterior shown)



MS68 (white exterior shown)

### **ELECTRICAL CONNECTION**



115/60/1 NEMA-5-15P Units pre-wired at factory and include 8' long cord and plug set.













Available From:

Model Specified	Store#
Location	Quantity

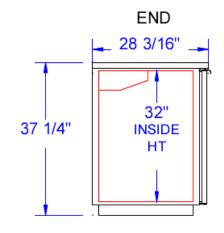


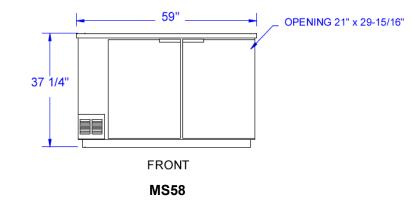
## Mix & Bulk Milk Storage

Models:	MS58,	MS68
MODEL		

MODEL	MS58	MS68
EXTERNAL DIMENSIONAL DATA		
Length Overall (inches) Length Overall (mm)	59" 1499	69" 1753
Depth Overall (inches) Depth Overall (mm)	28 3/16" 716	28 3/16" 716
Height Overall— (inches) Height Overall—(mm)	37 1/4" 946	37 1/4" 946
Clear Door Width (inches)	21" x 29 15/16"	21" x 29 15/16"
Depth With Door Open 90°	50 1/2"	50 1/2"
Number of doors	2	2
INTERNAL DIMENSIONAL DATA		
NET Capacity (cubic ft.) NET Capacity (Liters)	23.8 674	28.4 804
Internal Length Overall (inches) Internal Length Overall (mm)	55" 1397	65" 1651
Internal Depth Overall (inches) Internal Depth Overall (mm)	23" 584	23" 584
Internal Height Overall (inches) Internal Height Overall (mm)	32" 813	32" 813
Number of Shelves	4	4
ELECTRICAL DATA		
Full Load Amperes 115/60/1	7.2	7.2
ENERGY CONSUMPTION (KWH)	4.37	3.55
REFRIGERATION DATA		
Horsepower	1/3	1/3
WEIGHT DATA		
Gross Weight (Crated lbs)	360	390
Gross Weight (Crated kg)	163	177

**PLAN VIEWS** 

















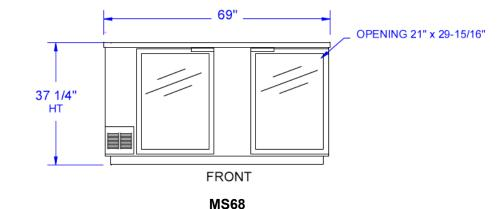


\*Note: Not all markings may apply to all model variations.

### **ELECTRICAL CONNECTION**

Units pre-wired at factory and include 8' long cord and plug set.





## **BEVERAGE-AIR® CORPORATION**