

3779 Champion Blvd., Winston-Salem, NC 27105 1-888-845-9800 Fax# 1-336-245-6453 http://www.Beverage-Air.com

Commercial Refrigeration Equipment General Specification

BM23 SERIES—BARMOBILE BEER DISPENSER

The BM23 and its companion club top model BM23C provide mobility with application (home, club, hospitality). With full keg capacity and heavy-duty, forced air refrigeration, beer is dispensed ice cold every time.

CABINET CONSTRUCTION

Standard construction includes wear resistant, black vinyl on steel exteriors. Stainless finish options available.

Top is made of heavy-duty stainless steel including drip dray for easy cleaning. Glass rail is standard on club top model. Club top model features glass storage area below an easy glide, stainless steel lid. Four-inch (4") heavy-duty swivel casters are standard.

Three-inch (3") insulated tower with single faucet is included with the BM23. BM23C club top model includes 2 1/2" insulated tower with single faucet. Each tower is adapted to have a continuous source of cold air channeled into it to keep beer at its coldest, best quality when dispensed.

Inside construction utilizes galvanized steel for walls and ceiling. Reinforced floors and doorsill are made from heavy-duty stainless steel to provide lasting service. Door with lock standard. Magnetic gasket provides positive door sealing.

Cabinet insulation is foamed-in-place polyurethane (CFC free) which helps to provide maximum operating efficiency and strengthen the overall construction.

Includes beer waste bottle to capture beer from drain.

REFRIGERATION

CFC-free R134a refrigerant used in Barmobiles to comply with all environmental concerns.

ELECTRICAL

Units wired at factory and ready for connection to a 115/60/1 phase, 15 amp dedicated outlet. 8' long cord and plug set included.

SPECIAL FEATURES

- BM23 models have earned the ENERGY STAR[®]
- BM23C club top model features glass storage area
- Stainless finish options available
- Beer waste bottle to capture beer from drain

*Note: Overall heights of casters may vary with different types of casters depending upon caster manufacturer designations.















DRAFT BEER EQUIPMENT BARMOBILE PORTABLE DRAFT BEER DISPENSERS BM SERIES

MODELS: BM23 BM23C



Available From:

| Model Specified | Store# |
|-----------------|----------|
| Location | Quantity |



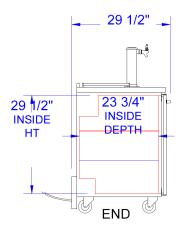
BEVERAGE-AIR

Barmobile

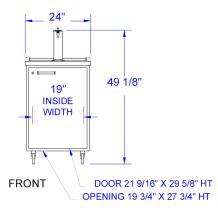
Models: BM23, BM23C

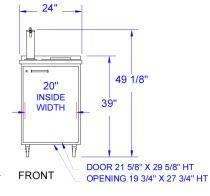
| MODEL | BM23 | BM23C |
|---|------------------|------------------|
| EXTERNAL DIMENSIONAL DATA | | |
| Length Overall (inches) Length Overall (mm) | 24" 610 | 24" 610 |
| Depth Overall (inches) Depth Overall (mm) | 29 1/2" 749 | 29 1/2" 749 |
| Height Overall— on casters (inches)* Height Overall—on casters (mm)* | 39" 991 | 39" 991 |
| Clear Door Opening (inches) | 14 5/8" x 8 1/2" | 14 5/8" x 8 1/2" |
| Depth With Door Open 90° | 48" | 48" |
| Number of doors | 1 | 1 |
| INTERNAL DIMENSIONAL DATA | | |
| NET Capacity (cubic ft.) NET Capacity (Liters) | 7.8 221 | 7.8 221 |
| Internal Length Overall (inches) Internal Length Overall (mm) | 19" 483 | 20" 508 |
| Internal Depth Overall (inches) Internal Depth Overall (mm) | 23 3/4" 603 | 23 3/4" 603 |
| Internal Height Overall (inches) Internal Height Overall (mm) | 29 1/2" 749 | 29 1/2" 749 |
| Number of Kegs (straight wall) | 1 | 1 |
| ELECTRICAL DATA | | |
| Full Load Amperes 115/60/1 | 4 | 4 |
| ENERGY CONSUMPTION (KWH) | 1.85 | 1.85 |
| REFRIGERATION DATA | | |
| Horsepower | 1/5 | 1/5 |
| WEIGHT DATA | | |
| Gross Weight (Crated lbs) | 180 | 186 |
| Gross Weight (Crated kg) | 82 | 84 |

PLAN VIEWS



COMMON END VIEW





BM23 FRONT

BM23C FRONT

*Note: Overall heights of casters may vary with different types of casters depending upon caster manufacturer designations.







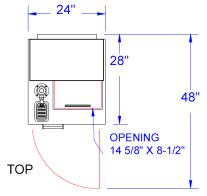












Linits pre-wired at factory and inclu

Units pre-wired at factory and include 8' long cord and plug set.



BM23 TOP

BM23C TOP

TOP