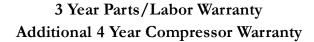


| Project: | AIA# |
|-----------|------|
| ltem: | |
| Location: | SIS# |
| Approved: | |

CHEF BASE REFRIGERATOR

MODEL: WTRCS72HC-76

WTRCS72HC Four Drawer With Extended Top Chef Base Hydrocarbon Series



CABINET CONSTRUCTION

- Stainless steel front, sides, drawers and grille (galvanized back & bottom)
- Interior liner is made of corrosion resistant aluminum
- 76" Extended top has full marine edge to prevent spills from dripping over sides
- Full electronic control
- Top weight capacity 1500 lbs
- One-piece, snap-in magnetic drawer gasket
- 12-Gauge stainless steel drawer slides with Delrin® rollers rated at 275 lbs
- Lifetime warranty on all drawers and slides
- Heavy duty, fire-proof, reinforced insulated 16 gauge top
- No heat shield required (must adhere to proper clearance per owners manual)
- Accommodates 6" deep full size food service pans (not included)
- · Self-closing drawer feature
- · Compressor available on left or right, specify at time of unit order
- 3" Casters, 2 with brakes standard

REFRIGERATION SYSTEM

- Uses environmentally friendly, energy efficient R290 refrigerant, and meets all regulatory requirements for CARB, SNAP, DOE &
- Adaptive defrost
- Non-electric defrost with hot gas condensate evaporation
- Refrigerator capable of maintaining product temperature 36°F to 38°F



OPTIONS & ACCESSORIES

- Stainless steel back
- Stainless steel interior
- Additional pan supports
- 6" Adjustable legs, 6" seismic legs
- 6" Casters
- Gasket guards
- Flat top overhang (up to 6" overhang on each side)
- Remote option*
 (refrigerant must be specified at time of order, see note on back on page)









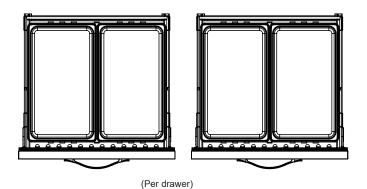




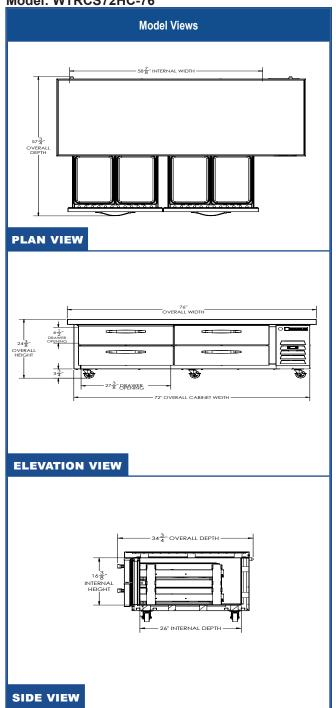


| MODEL | WTRCS72HC-76 | |
|--------------------------------------|------------------|--|
| EXTERNAL DIMENSIONAL DATA | | |
| Width Overall | 76" | |
| Depth Overall (with handle & bumper) | 34 3/4" | |
| Height Overall (with casters) | 24 3/8" | |
| Number of Drawers | 4 | |
| Depth with Drawers Extended | 57 3/4" | |
| Drawer Opening (in) | 27 3/8" x 6 1/2" | |
| INTERNAL DIMENSIONAL DATA | | |
| NET Capacity (cubic ft.) | 14.51 | |
| Internal Width Overall (in) | 58 7/8" | |
| Internal Depth Overall (in) | 26" | |
| Internal Height Overall (in) | 16 3/8" | |
| ELECTRICAL DATA | | |
| Full Load Amperes | 5.0 | |
| REFRIGERATION DATA | | |
| Horsepower* | 1/3 | |
| Capacity (BTU/Hr)* | 1997 | |
| WEIGHT DATA | | |
| Gross Weight | 625 lbs | |
| Height - Crated | 27" | |
| Width - Crated | 89" | |
| Depth - Crated | 38" | |

*NOTE: Remote units are field wired and come with 6" legs. Refrigerant must be specified at time of order.



Chef Base Refrigerator Model: WTRCS72HC-76



*ELECTRICAL CONNECTION



115/60/1 Unit pre-wired at factory and include 8' long cord and plug set.













