BEVERAGE-AIR

Project:	AIA
ltem:	
Location:	SISŧ
Approved:	

MODEL:

WTFCS60HC-64

CHEF BASE FREEZER

WTFCS60HC Two Drawer With Extended Top Chef Base Hydrocarbon Series



3 Year Parts/Labor Warranty

Additional 4 Year Compressor Warranty

CABINET CONSTRUCTION

- Stainless steel front, sides, drawers and grille (galvanized back & bottom)
- Interior liner is made of corrosion resistant aluminum
- 64" Extended top has full marine edge to prevent spills from dripping over sides
- Full electronic control
- Top weight capacity 1000 lbs
- One-piece, snap-in magnetic drawer gasket
- 12-Gauge stainless steel drawer slides with Delrin® rollers rated at 275 lbs
- Lifetime warranty on all drawers and slides
- Heavy duty, fire-proof, reinforced insulated 16 gauge top
- No heat shield required (must adhere to proper clearance per owners manual)
- Accommodates 6" deep full size food service pans (not included)
- Self-closing drawer feature
- Compressor available on left or right, specify at time of unit order
- 3" Casters, 2 with brakes standard

REFRIGERATION SYSTEM

- Uses environmentally friendly, energy efficient R290 refrigerant, and meets all regulatory requirements for CARB, SNAP, DOE & more
- Adaptive defrost
- Non-electric defrost with hot gas condensate evaporation
- Freezer capable of maintaining product temperature of -10°F



OPTIONS & ACCESSORIES

- Stainless steel back
- Stainless steel interior
- Additional pan supports
- 6" Adjustable legs, 6" seismic legs
- 6" Casters
- Gasket guards

- Flat top overhang (up to 6" overhang on each side)
- Remote option* (refrigerant must be specified at time of order, see note on back on page)

Please verify www

Please verify qualifying units by visiting: www.energystar.gov/cfs

3779 Champion Blvd., Winston-Salem, NC 27105 1-888-845-9800 Fax: 1-336-245-6453 Beverage-Air.com Sales@bevair.com

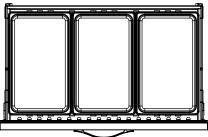


BEVERAGE-AIR.

MODEL	WTFCS60HC-64	
EXTERNAL DIMENSIONAL DATA		
Width Overall	64"	
Depth Overall (with handle & bumper)	34 3/4"	
Height Overall (with casters)	24 3/8"	
Number of Drawers	2	
Depth with Drawers Extended	57 3/4"	
Drawer Opening (in)	40 3/8" x 6 1/2"	
INTERNAL DIMENSIONAL DATA		
NET Capacity (cubic ft.)	11.55	
Internal Width Overall (in)	46 7/8"	
Internal Depth Overall (in)	26"	
Internal Height Overall (in)	16 3/8"	
ELECTRICAL DATA		
Full Load Amperes	6.50	
REFRIGERATION DATA		
Horsepower	3/4	
Capacity (BTU/Hr)*	2312	
WEIGHT DATA		
Gross Weight	525 lbs	
Height - Crated	27"	
Width - Crated	78"	
Depth - Crated	38"	

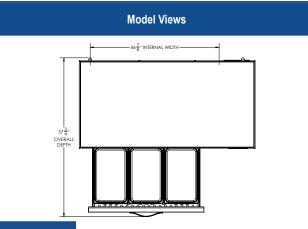
*NOTE: Remote units are field wired and come with 6" legs. Refrigerant must be specified at time of order.



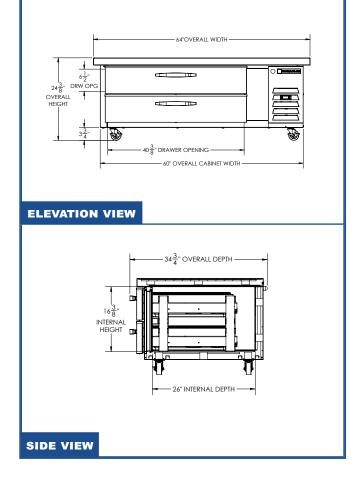


(Per drawer)

Chef Base Freezer Model: WTFCS60HC-64



PLAN VIEW



***ELECTRICAL CONNECTION**



Unit pre-wired at factory 115/60/1 **NEMA 5-15P** and include 8' long cord and plug set.

r 🕕 us 🦁 🖉 🦉 🚺 🗛 🥘

an Ali Group Company

