BEVERAGE-AIR

MARKETMAX REFRIGERATOR

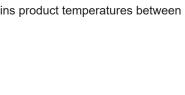
MMR49HC White Hinged Double Glass Doors Hydrocarbon Series



OPTIONS & ACCESSORIES

- · Black or stainless steel exterior option
- · Black or stainless steel interior option
- Wine models available
- Shelves black or white •
- Shelf clips
- · Flow track
- · Gravity track
- Price tag molding
- Electronic lock models (swing doors only)
- 3" or 6" Casters
- 6" Legs or seismic/flanged legs
- Door locks
- Custom signage & decals
- Remote option* (see note on back on page)





MMR49HC-1-W



CABINET CONSTRUCTION

- Exterior finish is heavy-duty steel with a white baked on durable coating
- · Heavy-duty interior construction includes white coated steel walls
- Modern one-piece grille •
- Full electronic control
- Refrigerator have double pane lowE argon filled glass doors
- Self-closing doors with 120° stay-open feature
- Snap-in gaskets, easy to remove for cleaning or replacement
- Field reversible doors (hinge kit not included)
- LED lighting
- Brightly lighted sign panel
- Five (5) heavy-duty epoxy coated wire shelves per door section
- Four (4) shelf clips included per shelf
- · Self-contained bottom mount refrigeration system
- Leveling feet standard

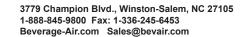
REFRIGERATION SYSTEM

- Uses environmentally friendly, energy efficient R290, and meets all regulatory requirements for CARB, SNAP, DOE & more
- Adaptive defrost


Please verify qualifying units by visiting:

www.energystar.gov/cfs

- · Epoxy coated evaporator coil
- Maintains product temperatures between 36°F and 38°F



SIS#

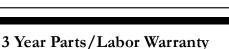


Project:

ltem: Location:



MODEL:

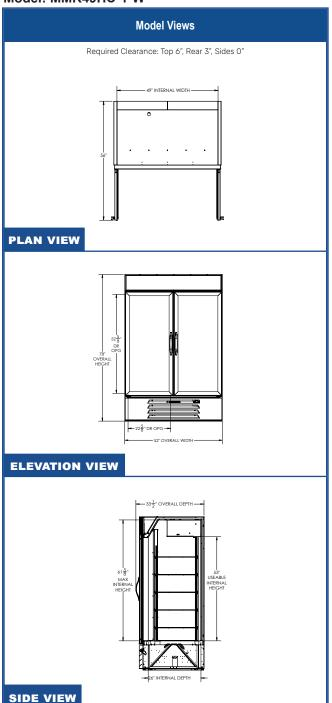




MODEL	MMR49HC-1-W
EXTERNAL DIMENSIONAL DATA	
Width Overall	52″
Depth Overall with Handle	33 1/2″
Height Overall	78″
Number of Doors	2
Depth with Door Open 90 $^{\circ}$	56″
Door Opening (in)	22 5/8" x 52 5/8"
INTERNAL DIMENSIONAL DATA	
NET Capacity (cubic ft.)	46.15
Internal Width Overall (in)	49″
Internal Depth Overall (in)	26″
Internal Height Overall (in)	61 5/8″
Internal Height Useable (in)	53″
Number of Shelves	10
ELECTRICAL DATA	
Full Load Amperes 115/60/1	5.4
REFRIGERATION DATA	
Horsepower	1/3
Capacity (BTU/Hr)*	2392
SHIPPING DATA	
Gross Weight - Crated	584 lbs
Height - Crated	85"
Width - Crated	54"
Depth - Crated	36"

*NOTE: Remote units are field wired and come with 6" legs. Refrigerant must be specified at time of order.

MMR Refrigerator Double Glass Doors Model: MMR49HC-1-W



ELECTRICAL CONNECTION



Unit pre-wired at factory and include 8' long cord and plug set.



3779 Champion Blvd., Winston-Salem, NC 27105 1-888-845-9800 Fax: 1-336-245-6453 Beverage-Air.com Sales@bevair.com

an Ali Group Company

G R O U P The Spirit of Excellence