

**Direct Draw** 

BEER COOLERS



asber

A proper Direct Draw Refrigerator not only provides "Ice Cold" temperatures inside your unit but maintains the same temperature throughout the towers. Asber's distinct forced airflow design provides the towers with consistent temperature; ensuring your products is dispensed at the optimal temperature.

As bar layouts are becoming increasingly smaller, refrigeration airflow is crucial to the success and operation of your unit. All Asber's bar Refrigerators are **fully front breathing** enabling them to be placed in the most compact environments for a seamless fit. **Complete side-mount refrigeration system** allows for full access to your products without the impedance of a roof mount evaporator giving you a worry-free operating environment.

Black vinyl is the preferred finish for Bar Equipment as its more durable and doesn't chip versus a painted finish. Asber's Bar Refrigerators come with a chip resistant black vinyl exterior finish front, sides and back. Interior walls with NSF approved white coated steel finish to enhance its merchantability, easy to clean with a sturdy stainless-steel floor. Always one step above to ensure the upmost in safety and sanitation for your establishment. Insulation in any Refrigerator is one of the most important factors for thermal efficiency. Asber only uses the **world's leader Ecomate (GWP) (ODP) insulation, 2" thick** for the highest R value efficiency for your environments.

With innovative and eco-friendly technology, Asber utilizes **R-290 Hydrocarbon** designed to meet DOE's Energy Conservation standards with very low contribution to global warming (ODP-0) (GWP-3).

Additional features to include:

- Hermetic compressors with epoxy coated evaporator.
- Automatic evaporator: Paper fins not utilized in the evaporation process.
- Electronic controller.
- LED interior lights.
- Cutouts for CO2 connection.
- Stainless steel door trim.
- Temperature: Refrigerators 32°F to 38°F based on an external environment of 90°F and 65% RH.
- Door locks with universal key.
- Meets the NSF-7 standard for food safety.
- ADDC-23 model comes standard on castors / Single tap tower.



ADDC-23



ADDC-58

### **OPTIONS & ACCESORIES**

Additional 2nd year warranty. Low profile castor rails (increase overall height by 1/2"). Dunnage shelves for floor. Voltage: 220V. - I - 50Hz. Additional single or double draft towers. Additional epoxy coated shelves. 6" adjustable stainless-steel legs.



ADDC-94



DOORS	KEGS	TOWERS	TAPS	AMPS	НР	VOLTS	Width	DIMENSIONS Depth	Height <sup>1</sup>	SHIPPING WEIGHT (lbs)
1	1	1	1	1.5	1/10	115/60	24 1/4"	31 1/8"	36 3/4"	165
2	3	2	3	3.0	1/3	115/60	59 1/2"	28 5/8"	36 7/8"	314
2	3	2	3	3.0	1/3	115/60	69 1/2"	28 5/8"	36 7/8"	370
3	4	2	4	3.0	1/3	115/60	80"	28 5/8"	36 7/8"	396
3	5	2	4	3.0	1/3	115/60	95 1/2"	28 5/8"	36 7/8"	409
	$ \begin{array}{c} 1\\ 2\\ 2\\ 3\\ \end{array} $		$ \begin{array}{c ccccccccccccccccccccccccccccccccccc$	$ \begin{array}{c ccccccccccccccccccccccccccccccccccc$	$ \begin{array}{c ccccccccccccccccccccccccccccccccccc$	$ \begin{array}{c ccccccccccccccccccccccccccccccccccc$	$\begin{array}{c ccccccccccccccccccccccccccccccccccc$	$\begin{array}{c ccccccccccccccccccccccccccccccccccc$	DOORS         KEGS         TOWERS         TAPS         AMPS         HP         VOLTS         Width         Depth           1         1         1         1.5         1/10         115/60         24 1/4"         31 1/8"           2         3         2         3         3.0         1/3         115/60         59 1/2"         28 5/8"           2         3         2         3         3.0         1/3         115/60         69 1/2"         28 5/8"           3         4         2         4         3.0         1/3         115/60         80"         28 5/8"	$\begin{array}{c ccccccccccccccccccccccccccccccccccc$

1. Height does not include towers. 2. Height does not include 2.5" castors. 3. Specifications are subject to change without prior notice.

13105 NW 47th Avenue, Opa Locka FL 33054

T.: 305-477-1680 | Toll free: 877-693-3372 E-mail: us.marketing@onneragroup.com





## **Direct Draw**

BEER COOLERS



ADDC-68 FRONT

69 1/2"

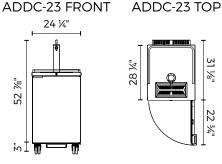
h

Б

2

36

%



ADDC-78 FRONT 80"

Ь

Ь

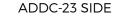
# Ы 2 22 3/4

Б

2

36

22





ADDC-94 FRONT

95 ½"

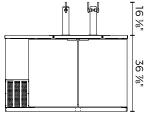
b 5 ADDC-58 FRONT 59 ½"

Б

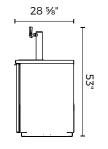
2

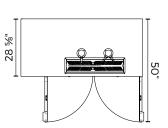
36

26



SIDE VIEW 58", 68", 78", 94"





TOP VIEW

58", 68", 78", 94"

#### ELECTRICAL DATA 23" 58" 68" 78" 94" Voltage 115/60 Nema 5-15P Plug Type Full Amp. Loads 1.5 3.0 Compressor HP 1/10 1/3 Cord Length (ft) 10 R-290 Refrigerant DIMENSIONAL DATA # of Doors 1 2 3 Ext. Width Overall 24 1/4" 59 1/2" 69 1/2" 80" 95 1/2" 28 5/8" Ext. Depth Overall 31 1/8" Ext. Height Overall 36 3/4" 36 7/8" 44 5/8" 54 5/8" 65" 80 1/2" Int. Width Overall 22 1/2" 23 1/4" Int. Depth Overall 23 1/4" 30 7/8" Int. Height Overall 31 3/4" # of Kegs (980 oz.) 1 3 4 5 # of Towers 1 2 # of Taps 1 3 4

314

370

396

Shipping Weight (lbs.) 1. Height does not include towers.

2. Height does not include 2.5" castors (23" models).

3. Specifications are subject to change without prior notice.

165

### • 2" Ecomate CFC Free foam in place insulation. • Electronic controller with digital display.

- Self-contained Refrigeration with epoxy coated evaporator.
- Stainless steel door trim.
- Door locks with universal key.

**Standard Features** 

 ADDC-23 model comes standard on castors / Single tap tower.

### **Options & Accesories**

- Additional 2<sup>nd</sup> year warranty. · Low profile castor rails (Increase
- overall height by 1/2").
- Dunnage shelves for floor.
- Voltage: 220V. 1 50 hz. Additional single or Double draft towers.
- 6" adjustable stainless-steel legs.

## Warranty

- · 1-year parts & labor.
- 5-year compressor.

\*RESIDENTIAL APPLICATIONS: Asber assumes no liability defect or any other damages for units installed in non-commercial foodservice or residential applications.

409